



ul. Poleczki 21 – Platan Park C, 02-822 Warszawa

Tel: +(48) 22-545 04 00, Fax: +(48) 22-545 04 11

www.jukieurope.com





Digitalization of sewing machines redefines the traditional reliance on skilled operators in a sewing factory.

Digitalization of sewing technology allows for the improvement of quality, reproduction of optimum machine parameters, and optimize the time required for setup and maintenance of equipment.

# Line up



#### LU-2800NV-7

Semi-Dry Direct-drive, Unison-feed, Lockstitch Sewing System with Automatic Thread Trimmer



#### PLC-2700NV-7

Semi-Dry Direct-drive, Post-bed, Unisonfeed, Lockstitch Sewing System with Vertical-axis Large Hook



#### **AMS-221F**

Computer-controlled Cycle Machine with Input Function



#### **LK-1900BN**

Computer-controlled, High-speed, Bartacking Sewing System



#### **LBH-1790AN**

Computer-controlled, High-speed, Buttonholing Sewing System

# PICTOGRAPH FOR FUNCTION

Needle		Feed		Stitch shape
2-needle	NAMA	Bottom-feed	<b>\\</b>	Zigzag stitching
Organized split needle bar		Needle-feed	<del>  </del>	Lockstitch buttonholing
3-needle	O P	Bottom and variable top-feed	### <b> </b>	Eyelet buttonholing
4-needle	<b>4 44</b>	Differential-feed	MAAAA	Bartacking
Hook		Variable top-feed		Button sewing
Horizontal-axis hook (large)		Belt-feed		Button sewing with neck wrapping
Horizontal-axis hook (3 fold-capacity)	X·Y t	X-Y drive		Belt-loop attaching
Vertical-axis hook (large)	R B	R-0 drive		Pocket welting
Stitch system		Non-Sewing		Function
Lockstitch		Tape bonding		Active tension
Double chainstitch		Ultrasonic welding	>8	Automatic thread trimmer



Pinpoint stitch

Intelligent Direct-drive

Sewing Machine

Dry-head,

Direct to Garment

Dye Sublimation Printing

Testing machine



Digital Adjustments

Cloth cutting knife

Stacker

# **CONTENTS**

1-NEEDLE, LOCKSTITCH MACHINES	
DDL-9000C	9
DDL-9000C-FMS PBN; DDL-8000A	11
DDL-7000A; DDL-8700-7; DDL-8700	12
DDL-8100e; DDL-5600N-7; DDL-5600N	13
DLU-5494N-7/IT-100A; DLU-5490N-7; DLU-5490N; DLN-9010A; DLN-9010AS/JEUX 0031-700	14
DLN-5410N-7; DLN-5410N; DLN-6390-7; DLN-6390	15
DLM-5400N-7; DLM-5200N; DLD-5430N-7; DLD-5430N	16
DMN-5420N-7	17
1 Needle Lockstitch Machine Devices; Spare Parts Kit for the DDL8700-7; Spare Parts Kit for the DDL-9000C	18
2-NEEDLE, LOCKSTITCH MACHINES	
LH-4500C Series	20
LH-3528A-7; LH-3528A; LH-3578A-7 (with large hooks); LH-3578A (with large hooks)	21
LH-3568A-7; LH-3568A; LH-3588A-7 (with large hooks); LH-3588A (with large hooks)	22
OVERLOCK / SAFETY STITCH MACHINES	
MO-6700DA Series	24
MO6700DA-30P; MO-6800S Series	25
MO-6800D	26
MO-6800S/DD10, DD22, DD23; MO-6800D/DD10, DD22, DD23	27
MO-6900S Series; MO-6900R Series (variable top-feed)	28
MO-6900J Series (variable top-feed); MO-6900G Series (bottom-feed); MO-6900C Series	29
MO-6914C-BD6-307/X81028 (variable top-feed type)	30
Overlock and Safety Stich Devices	31
MO-6800 Consumable Kit	32
ZIGZAG STITCHING MACHINES	
LZ-2290C-7	34
LZ-2280A; LZ-2284A-7; LZ-2284A; LZ-2287A	35
LZ-2284C-7; LZ-271; LZ-391N	36
POST BED SEWING MACHINES	
DP-2100; LT-591	38
COVERSTITCH MACHINES	
MF-7500D-U11; MF-7500D-U11/UT; MF-7500D/X83068; MF-7500D/ X83047; MF-7500D/X83048; MF-7500D-C11;	40
MF-7500D-E11; MF-7900D-U11; MF-7900D-U11/UT	41
MF-7900D-H22,23; MF-7900D-H22,23/UT	42
MF-7900D-H24/UT; MF-7900D-H25/UT; MF-7900DR-H24 Series	43
MF-7900D-E11; MF-7900D-E11/UT	44
MF-7200D-U10; MF-7200D-U10/UT; MF-7200D-K10; MF-7200D-K10/UT	45
UT51; UT52; UT53; UT55; UT57; UT59	46
SS11; PL12; PL13	47

CHAINSTITCH MACHINES	
MH-481-5; MH-481; MH-484-5; MH-484; MH-486-5;	
MH-380; MH-382	50
MS-1261A DWS; MS-1190; MS-1261	51
MS-3580; MP-200N	52
ML-111U; Chainstich Devices	53
BUTTON SEWING MACHINES	
LK-1903BNB; LK-1903BNS; LK-1903BNNS/BR35	55
LK-1903S	56
MB-1800A/BR10; MB-1800B; MB-1377; MB-1373	57
BUTTONHOLING MACHINES	
LBH-1790AN; LBH-1790ANB	59
LBH-1790S	60
MEB-3200C Series; MEB-3200CSS; MEB-3200CJS; MEB-3200CRS; MEB-3200CCS	61
MEB-3900	62
LBH-1790 Consumable Kits	63
BARTACKING MACHINES	
LK-1900BN; LK-1900BNB	65
LK-1900S; LK-1920	66
Bartacking Machine Devices;	07
Bartacking Machines Consumable Kits	67
COMPUTER-CONTROLLED CYCLE MACHINES	
AMS-221F-2516; AMS-221F-3020	69
AMS-210EN/AMS-221EN Series; AMS-210EN-1306; AMS-210EN-1510; AMS-210EN-2210; AMS-221EN-2516; AMS-221EN-3020	70
AMS-221EN-HS3020/7200; AMS-224EN-4530; AMS-224EN-6030	71
AMS-221EN-SS3020/72005200; Alternative models	72
PS-800-12080; PS-800-8045	73
Computer-controlled Cycle Machines Parts	74
AUTOMATIC MACHINES	
APW-895NS; APW-895NL; APW-896N	76
AP-876; AP-874; AB-1351	77
MOL-254; AMB-289	78
LBH-1796AN/40253979	79
AC-172-1790AN: ASN-690	80
AE-200AN	81
Automatic Machines Parts	82
OTHERS	
SC-920/M92; SC-922/M51N	84
SV-71; SV-72; SV-82; SV-520	85
Motors and Control Boxes; JEUX-0021	86
SOFTWARE	
	00
JaNets	88
PM-1	90









Juki Central Europe (JCE), a subsidiary of Juki Corporation, was established in 2005 as the official body coordinating sales and logistics across twenty European countries as well as Russia, North Africa and Turkey. From the company offices in Warsaw, Poland; sales, marketing, logistics and technical support services are coordinated for the entire extended European market-place. The company's strengths are leveraged through an extensive distributor network that has been established over the years, offering the shared knowledge and expertise of industry leading experts in the sewing sector.

Juki Central Europe Sp. z o. o. is supplying to the large European sales territory from its offi ce in Warsaw, Poland supported by the Representative Offices in Russia (Moscow), Turkey (Istanbul) and Juki Italia S.p.A. (Italy). Since the 1st of July 2022 did we enlarge our organization with our JCE French Branch Office in France (Paris) in order to expand our Juki business.

Juki offers an extensive line of industrial sewing machines for the apparel industry – ranging from Lockstitch, Overlock and Coverstitch machines, to electric bar tackers and automated sewing systems.

In the non-apparel industry, the growth of customer needs for non-apparel applications stimulated us to increase our strength by having the former Industrial Sewing Machines of Mitsubishi, joining our forces, which gives more possibilities to increase the wider range of non-apparel machines for the variety of needs.

Software solutions such as **JaNets (Juki Advanced Network Systems)** is the next frontier of sewing innovation and aims to bring your production into the future with interlinked machines and data to make analytical decisions.

As well as our extensive range of high quality industrial sewing machines **Juki** produce machines for the semi-professional and home-use market with our home sewers and surgers establishing themselves as some of the most popular and reliable in the market.

We are very proud of our historically strong distribution network across Europe and throughout the rest of the world. From **Juki Central Europe's offices in Warsaw** and through our representative offices we are able to serve the entire extended European market and North Africa. Through our carefully selected distributors we are

able to combine knowledge and specific geographical market experience to ensure the best sewing solutions are available to customers. Leveraging both our own expertise as well as that of our distributors we are able to provide insights and assistance that can improve end users productivity and quality.

Here in **Juki Central Europe** we constantly have one eye on the future and are looking to improve not only our own business but that of our customers and anyone who uses a **Juki** sewing machine. Our products are developed and manufactured with a consumer viewpoint in-mind at all times and it is our goal to build strong, lasting customer relationships. We will continue to provide products and services by taking our customers' needs and desires into account, by treating our customers as partners, through which we will create value together.

Juki was founded in 1938 when nearly 900 independent machinery manufactures came together to form the "TOKYO JUKI MANUFACTURERS ASSOCIATION." It wasn't until 1943 that this association was reorganized into a joint stock corporation. In this time Juki focused on other production types but in 1947 we produced our first sewing machine for the household market. This was followed by the first Juki industrial sewing machine in 1953 and decades of industry dominance thereafter. Juki has been at the forefront of sewing machine innovation over its lifetime with many of our advancements being adopted industry wide. To name just a few of our more famous improvements: the single-axis rotational thread take-up (1957), automatic Thread Trimmer (1969), pick-and-placer (1987), automatic bobbin thread feeder (1997), multifunctional machine digitalization (2015). This is just one milestone for Juki and we look forward to continuing our journey far into the future.

# WHAT IS A **SMART FACTORY?**



IT IS CONNECTED



Factory management



Production Line Control



Operator Motivation



Connected Supply Chain



Connected factory




Connected Sewing Line



# **JUKI SOLUTIONS**

# AUTOMATIZATION



**Robot Sewing System** 



**Automatic Guided Vehicle** 

# DIGITALIZATION



**Digital Control** 



Two-way Communication

# NETWORKING



**Production Data Collection** 











**Production Output Machine Operation Rate** 

Juki Genuine spare parts are made to the highest possible standard and are created with only the best raw materials. The shape, dimension, finishing and materials of all Juki genuine parts are rigorously tested to ensure end users have a product that will be reliable and durable even under heavy use. Each genuine spare part is created based in the specification and accumulated experience of Juki technical staff who work to create the machine the part will be used for in the first place.

The proper material for each part is specially selected and tested before being standardized; this means a genuine part maintains the exact quality and accuracy no matter the piece. Juki genuine parts are also inspected and compared against the pre define specification outlined to ensure the best possible performance.



The effects of using counterfeit parts in a Juki machine include: poor sewing, decreased productivity, increased costs, reliability of factory output questioned and lose of Juki guaranty and warranty. Non-genuine parts are not put through the same conditioning and testing resulting in a subpar material that will result in poor sewing.

A difference in the parts shape and finishing can drastically effect the machines operation and result in skip stitches among many other issues. One of the biggest consequences of using none genuine spare parts is a decrease in productivity. These counterfeit parts will cause more



machine problems depending on the specific part in question e.g. skip stitches, slower feeding of the material and inconsistent stitches.

As a result, any investment saved on the individual part will be counter-acted by the loss of money from the fall in productivity as well as wasted time and material. Also more machine down time due to problems caused by none genuine parts will result in an increased cost for any factory. Costlier than the wasted time and material mentioned above is the effect poor production can have on a factories reputation.



#### THE REAL COST OF NOT USING NON-GENUINE PARTS







Juki Genuine spare parts are tested against rigorous standards to ensure the shape, size and materials used meet exact specification



Incorrect shape can result in poor sewing and thread breakage



FACTORY A USES JUKI GENUINE HOOKS FACTORY B USES
GENERIC HOOKS











JUKI HOOK COSTS €40

That's a saving of €35.... or is it?

GENERITC HOOK COSTS €5

A Juki hook has a durability of 12 months and a generic hooks only lasts 6



If both factories have 30 Juki sewing machines it means that factory B is still saving €900 a year



X 30





If it takes 57.6 seconds to make one t-shirt that is 500 a day



If thread breakage increases to an average of 1 time per 10 minutes over a full day then processing time per unit is now 58.753 seconds



**58,752s.** 490

**BUT THERE IS MORE** 






If after a time of producing lower quality products factory may only get a reduce price for its t-shirts If one t-shirt is sold €1 then factory B is losing €10 per day or €2800 a year



The real cost over a year of using generic spare parts is 11,560€



Please scan here to see a video



1-NEEDLE, LOCKSTITCH MACHINES

#### **DDL-9000C**

Direct-Drive, High Speed, Sewing System with Automatic Thread





#### **NEEDLE-THREAD ACTIVE TENSION**

Needle thread tension which matches sewing conditions given can be set on the operation panel and stored in memory.

#### **NFC TRANSFER OF DATA**

NFC technology allows parameters to be easily transferred to other machines saving time compared to manual adjustments.

#### DIGITAL CONFIGURATION

All machine parameter can be adjusted and saved via the operations panel. Meaning exact setting every time.

JUST STREET SQUARES

# **ACTIVE PRESSER**

is automatically raised or lowered.

#### **FOOT PRESSURE** The material thickness is

automatically detected and the height of the presser foot

#### **DIGITAL FEED MECHANISM**

The feed dog height can be adjusted with ease according to the material fabric of product to be sewn.

#### **CUSTOMIZABLE HAND SWITCH**

20 different functions can be programed through the operation panel for us on the hand switch. Only the most important functions for you are easily accessible.

#### **REVERSE FEED LEVER**


Provided as standard

#### **Needle-thread active tension**

Needle tension is digitally controlled

Needle thread tension which matches sewing conditions given can be set on the operation panel and stored in memory. The needle thread tension adjustment needs experience. However, for this sewing machine, thread tension data stored in memory is reproducible, thereby reducing the setup time when the product to be sewn is changed. Example: Needle-thread active tension demonstrates its effectiveness in the topstitching process.

For welting shoulders of a difficult-to-sew material, uniform stitches can be produced continuously by appropriately changing the sewing conditions even if the right and left material fabric differ in texture grain.









#### **Active presser foot pressure**

The active presser foot pressure mechanism demonstrates its effectiveness in prevention of stitch gathering and loose stitches.

The needle thread tension, presser foot pressure, pitch, feed locus and feed dog height can be totally changed to link their adjustments appropriately.






# 1-NEEDLE, LOCKSTITCH MACHINES

Management, browsing and editing of data can be carried out via application software Data on sewing machine adjustments made according to the product to be sewn can be transferred to an Android tablet or phone via the Juki Smart App in contactless mode (NFC). This enables quick check for uniform settings as well as confirmation of conditions of sewing machines in a sewing line, thereby facilitating setup changes. The operation panel is also provided as standard with a USB port. Data management and software update can be carried







Conventional product



DDL-9000C Series



Conventional product

Double-edge drive rotary knife system is adopted. The double edges of the rotary knife intersect with each other directly under the needle entry point to trim the thread.







out with ease using a USB thumb drive.

Full Colour Touch Panel (Full-Digital)



Black and White Liquid crystal screen (Digital)

	Full-digital model	Digital model
Digital feed (Horizontal direction)	1	J
Digital feed (Vertical direction)	J	√
Digital presser foot	1	_
Active tension	J	-
Support to an Android tablet Android	J	J
Network	1	(Support through an Android tablet)
Shorter remaining thread	J	J
Colour touch panel	1	-
Thicknes sensor	1	Option (–)

Model name	DDL-9000C-FMS	DDL-9000C-FSH	DDL-9000C-SMS	DDL-9000C-SSH
Туре	Full Digital Type		Digital Type	
Application	Medium-weight	Heavy-weight	Medium-weight	Heavy-weight
Lubrication	Semi-dry	Minute-quantity lubrication	Semi-dry	Minute-quantity lubrication
Max. sewing speed	5.000 sti/min*1	4.500 sti/min*2	5.000 sti/min*1	4.500 sti/min*2
Hand switch	Provided as standard (At the time of shipment: Hand switches are assigned respectively with the touch-back switch function and the one-touch changeover switch function.)			
Max. stitch length	5 mm			
Thread trimming method	Double-edge rotary system			
Needle bar stroke	30.7 mm	35.0 mm	30.7 mm	35.0 mm
Feed dog height	0.8 mm	1.2 mm	0.8 mm	1.2 mm
Needle thread tension	Active tension Spring type			g type
Presser foot pressure	Electronic control Spring type		g type	
Lift of the presser foot	By hand: 5.5 mm, By knee: 15 mm Auto: 1st stage 5.0 mm (*0.1~8.5 mm), 2nd stage 8.5 mm (*8.5mm~13.5mm)*  Adjustable on the operation panel			
Needle*3	DB×1-DPX5(#11) #9~18(Nm65~110)	DB×1-DPX5(#21) #20~23(Nm125~160)	DB×1-DPX5(#11) #9~18(Nm65~110)	DB×1-DPX5(#21) #20~23(Nm125~160)
Bobbin thread winder	Built in the top of machine head (provided with the bobbin thread retaining plate)			
Lubricating oil	JUKI New Defrix Oil No. 1 or JUKI CORPORATION GENUINE OIL 7 (equivalent to ISO VG7)			

<sup>\*&</sup>quot;sti/min" stands for "Stitches per Minute."

<sup>\*1</sup> Stitch length of 4.00 mm or less: 5.000 sti/min; Stitch length of 4.05 - 5.00 mm: 4.000 sti/min, \*2 Stitch length of 4.00 or less: 4.500 sti/min; Stitch length of 4.05 - 5.00mm: 4.000 sti/min,

<sup>\*3</sup> Differs on a destination-by-destination basis

#### **DDL-9000C-FMS PBN**

Semi-dry head, Direct-drive, 1-needle Lockstitch Sewing System with Automatic Thread Trimmer (Bird's nest prevention type)

The newly-developed model totally eliminates bird's nests (thread clumping) at the start of sewing, which is a common factor when using sewing machines with a thread trimmer. As well as this the DDL-9000C-FMS/PBN shortens the remaining thread at the end of the seam, meaning that manual cutting is not needed. DDL-9000C/PBN has digitalized machine adjustments so manual adjustments are not needed.

Model name	DDL-9000C-FMS/PBN
Application	Medium-weight
Lubrication system	Semi-dry
Max. sewing speed	4,000 sti/min
Max. stitch length	4 mm
Lift of the Presser Foot	Auto: 1st stage 5.0 mm (*0.1~8.5mm), 2nd stage 8.5 mm (*8.5mm~13.5mm) *Adjustable on the operation panel
Needle	DB×1·DB×5 (#11) #9~#18 (Nm65~110)



DDL-9000C



Conventional lockstich machine with automatic thread trimmer



Brid's nest prevention type

#### **DDL-8000A**

Direct-drive, High Speed, 1-needle, Lockstitch Machine with Automatic Thread Trimmer

The DDL-8000A is the first in the line of Juki's new "Simply Smart" series of machines. This new model comes with internally built motor and intuitive operation panel.





DDL-8000A

Model name	DDL-8000AS-MS	DDL-8000AS-SH	DDL-8000AB-MS	DDL-8000AB-SH
Specification	Standard type		Shorter-thread remaining type	
Application	Medium-weight	Heavy-weight	Medium-weight	Heavy-weight
Lubrication	Semi-dry	Minute-quantity lubrication	Semi-dry	Minute-quantity lubrication
Max. sewing speed	5.000 sti/min	4.500 sti/min	5.000 sti/min	4.500 sti/min
Max. stitch length	5 mm			
Lift of the Presser Foot	By hand: 5.5 mm, Auto: 1st stage 8.5 mm, 2nd stage 13 mm, By knee: 15 mm			
Voice guidance	With voice guide			
Lubricating oil	JUKI Machine Oil 7 (equivalent to ISO VG7)			
Needle	DBx1(#11) #9-18 (134Nm65-110)	DBx1(#21) #20-23 (134Nm125-160)	DBx1(#11) #9-18 (134Nm65-110)	DBx1(#21) #20-23 (134Nm125-160)

#### **DDL-7000A**

Direct-drive, High Speed, 1-needle, Lockstitch Machine

The DDL-7000A is a energy saving lockstitch machine with an internally built direct driver servo motor. With automatic thread trimming and the seam quality Juki is known for this model while simple will deliver time and time again.



DDL-7000A

Model name	DDL-7000AS-7	DDL-7000AH-7	
Application	Light- to Medium-weight	Heavy-weight	
Max. sewing speed	5,000 sti/min*	4.000 sti/min	
Max. stitch length	5 mm		
Lift of the presser foot	By hand: 5.5mm By knee: 13mm		
Lubricating oil	JUKI Machine Oil 7 (equivalent to ISO VG7)		
Needle	DB × 1 (#14) #14~#18	DP × 5 (#21) #20~#23	
Weight of the machine head	34kg (include motor, control box, cover)		

#### **DDL-8700-7**

#### **DDL-8700**

1-needle, Lockstitch Machine

By thoroughly investigating and modifying the sewing mechanisms in order to achieve low-tension sewing, the machine flexibly responds to various kinds of materials and produces beautiful seams of consistent quality.



DDL-8700-7

Model name	DDL-8700-7	DDL-8700	DDL-8700H-7, 8700H
Application	Medium-weight		Heavy-weight
Max. sewing speed	5.000 sti/min	5.500 sti/min	4.000 sti/min
Max. stitch length	4 mm	5 mm	
Lift of the presser foot	By knee	: 13 mm	By knee: 13 mm
Needle	DB×1(#14) #9~#18, 134 (Nm90)		DB×1(#21) #19~#23, 134 (Nm130)
Thread Trimmer	Yes	No	Yes H-7 / No H

#### **DDL-8100e**

#### 1-needle, Lockstitch Machine

This sewing machine has been designed with a new concept.

- Sewing mechanism that demonstrates outstanding responsiveness to materials to be sewn.
- The machine has been designed for reduced vibration and noise and upgraded reliability and durability.
- The machine has easy-to-operate functions to achieve improved operability.
- The machine provided as standard with attachment mounting seats.
- The location of the hinge to prevent the sewing material from being caught by the hinge.



DDL-8100e

Model name	DDL-8100e	DDL-8100eH
Application	Light- to Medium-weight	Heavy-weight
Max. sewing speed	4.500 sti/min*	4.000 sti/min
Max. stitch length	5 n	nm
Needle bar stroke	30.7 mm	35 mm
Lift of the presser foot	By hand: 5.5mm	By knee: 13mm
Needle	DB×1(#14) #9~#18	DB×1(#21) #20~#23
Feed dog	3-row	
Weight of the machine head	26	kg

#### **DDL-5600N-7**

#### **DDL-5600N**

1-needle, Lockstitch Machine with Double-capacity Hook

The machine is provided with a double-capacity hook which is suited for the sewing of heavy-weight materials and jeans. The maximum stitch length is 8mm increasing the applications that require longer stitch lengths (i.e. bags).



DDL-5600N-7

Model name	DDL-5600NJ-7, 5600NJ	DDL-5600NL-7, 5600NL	
Application	Jeans	Heavy-weight	
Max. sewing speed	4.000 sti/min	3.000 sti/min	
Max. stitch length	5 mm	8 mm	
Presser foot	By knee: 13 mm		
Needle	DB×1 (#21) #20~#23, 134 (Nm130)		
Thread Trimmer	Yes (Nx-7) / No (Nx)		





#### DLU-5494N-7/IT-100A

#### (shirring control device)

1-needle, Bottom and Variable Top-feed, Lockstitch Machine

With its programmable variable top feed, the machine achieves high-quality shirring with consistency. The machine enables even inexperienced operators to perform shirring operation smoothly and easily.

#### **DLU-5490N-7**

#### **DLU-5490N**

With its bottom and variable top-feed mechanism, the machine widely adapts to diversified applications and helps promote the production of upgraded-quality products while increasing efficiency.



DLU-5494N-7/IT-100A

Model name	DLU-5494N-7/IT-100A	DLU-5490N-7, 5490N
Max. sewing speed	4.000 sti/min	4.500 sti/min
Max. stitch length	5 mm (forward), 3 mm (backward)	5 mm
Max. top-feed amount	8 mm (top feed amount varies depending on the type of gauge)	8 mm
Presser foot	By knee: 13 mm *When using auto-lifter AK85: 9 mm	13 mm
Needle	DB×1 (#14), 134 (Nm90)	DB×1 (#14), 134 (Nm75)



Please scan here to see a video

#### **DLN-9010A**

Direct-drive, High-speed, Needle-feed, Lockstitch Machine

# **DLN-9010AS/JEUX 0031-700**

1-Needle Lockstitch, Needle Feed UT, Wiper, DD, AK, 700mm Arm

Similar to the features of the DDL-9000B, this machine has a direct drive motor, 31cm distance from needle to the machine arm, and a micro lifter included as standard.



DLN-9010A

Model name	DLN-9010A-SS	DLN-9010A-SH
Application	Light - to medium-weight	Heavy-weight
Max. sewing speed	5.000 sti/min	4.000 sti/min
Max. stitch length	4.5 mm*	4.5 mm*
Presser foot	By knee: 15 mm (r	nax.), Auto: 10 mm
Needle	DB×1 (#14) #9~#18, 134 (Nm90) Nm65~Nm110	DB×1 (#21) #20~#23, 134 (Nm130) Nm120~Nm160

 $<sup>^{\</sup>star}$  The max. sewing speed should be set at 4.000 sti/min or less when the machine is used with a stitch length of more than 3.5mm.

#### **DLN-5410N-7**

#### **DLN-5410N**

1-needle, Needle-feed, Lockstitch Machine

The machine produces seams with accurate stitch length and prevents slippage of the upper fabric. The machine ensures beautiful seam quality free from stitch gathering, even when a hard-to-feed material is used.







DLN-5410N-7

Model name	DLN-5410N-7, 5410N	DLN-5410NH-7, 5410NH	DLN-5410NJ-7	
Application	Light- to medium-weight	Medium- to heavy-weight Jeans		
Max. sewing speed	5.000 sti/min	4.000 sti/min		
Max. stitch length	4 mm	4.5 mm		
Presser foot		By knee: 13 mm		
Needle	DB×1 (#14), 134 (Nm90)	DB×1 (#21), 134 (Nm130)		
Thread Trimmer	Yes (Nx-7) / No (N)		Yes	


#### **DLN-6390-7**

#### **DLN-6390**

High-speed, Cylinder-bed, 1-needle, Needle-feed Lockstitch Machine with Large Hook

The cylinder-bed lockstitch machine with a thread trimmer is designed for hemming the bottom of jeans, casual pants and work uniforms.

Model name	DLN-6390-7	DLN-6390	
Max. sewing speed	5.000 sti/min		
Stitch length	Standard gears: 3.2 mm (2.8 mm) / Supplied gears: 2.3 mm, 3.6 mm / Optional gears: 2.1 mm, 2.5 mm, 4.2 mm (utilized by changing pitch conversion gears)		
Presser foot	Max. 14 mm		
Binder open / close type	Driven by air cylinder	Manual type	
Cylinder-bed diameter	180 mm		
Needle	UY180GVS Nm140 range of use: Nm90~Nm150 (equivalent to #14~#22.5)		
Thread Trimmer	Yes	No	



DLN-6390-7



#### **DLM-5400N-7**

#### **DLM-5200N**

1-needle, Lockstitch Machine with Vertical Edge Trimmer

The knife is sharp enough to cut any type of material. The one-touch utility knife lever enhances the comfort of operation.

Model name	DLM-5400N-7
Max. sewing speed	4,500 sti/min
Max. stitch length	4 mm
Presser foot	By knee: 10 mm
Needle	DB×1 #16~#23
Thread	DB×1 (#14) #9~#18, 134 (Nm90)
Thread Trimmer	Yes

Model name	DLM-5200N
Max. sewing speed	4,500 sti/min
Max. stitch length	5 mm
Presser foot	By knee: 10 mm
Needle	DB×1 (#14), 134 (Nm90)



DLM-5400N-7

# **DLD-5430N-7**

#### **DLD-5430N**

1-needle, Differential-feed, Lockstitch Machine

With its highly reliable bottom-differential-feed mechanism, the machine promotes the production of upgraded-quality products while increasing efficiency.

Model name	DLD-5430N-7, 5430N
Max. sewing speed	4.500 sti/min
Max. stitch length	5 mm
Max. top-feed amount	Shirring 1:1.5 (max. 1:3*), Stretching 1:0.5
Needle bar stroke	30.7 mm
Presser foot	By knee: 13 mm
Needle	DB×1 (#14), 134 (Nm90)
Thread Trimmer	Yes / No



DLD-5430N-7

# DMN-5420N-7







The machine is a needle-feed type. The knife is sharp enough to cut any type of material.

Model name	DMN-5420N-7
Max. sewing speed	5.000 sti/min
Max. stitch length	5 mm
Presser foot	By knee: 10 mm
Needle	DB×1 (#14) #9~#18, 134 (Nm90)
Max. thickness of the material to be cut	4 mm
Thread Trimmer	Yes



DMN-5420N-7

# 1-NEEDLE, LOCKSTITCH MACHINES

# **1 Needle Lockstitch Machine Devices**

Item	Descriptions	Item Number
AK85	Footlifter DDL8700-7	GAK850010AA
AK85B	Footlifter for DDL900A, DDL900B	40140416
AK85J7R	AK85J7R Footlifter for DDL Generic	AK85J7R
Microlifter	Micro lifter for DDL900B, DDL900BB	11243763
Microlifter	Micro lifter for DDL9000B	40056622
Microlifter	Micro lifter for DDL9010A	23611056
Second Thumb Sw	Additional Thumb Switch DDL9000B	23632656
Second Thumb Sw	Additional Thumb Switch DLN9010A	40000380

# **Spare Parts Kit for the DDL8700-7**

DDL-8700-7		Description	Quantity
Kit P/N	40164792	PROMOTIONAL_PARTS_ASSY	1 set
	22921605	Thread take-up spring	2
	40065552	Throat plate screw	1
	11038650	Hook ASM	1
	22932909	Bobbin	3
Construction Part Number	22916555	Oil seal screw ASM	1
	22906309	Needle bar thread guide	1
	SS708051OTP	Screw 1/8-44 L=4.5	1
	11040052	Moving knife ASM	1
	22947808	Knife thread guide	1
	D2406555DOH	Counter knife	2

# **Spare Parts Kit for the DDL-9000C**

DDL-9000C		Description	Quantity
	SM2040955TP	Screw M4 L=8.5	1
	26261602	Bobbin spring	1
	SS4080620TP	Screw 1/8-44 L=6	2
	RO048190100	Rubber ring	1
	SS6090670TP	Screw 9/64-40 L=6	1
	SS7091110TP	Screw 9/64-40 L=10.5	1
Construction Part	SM2040750TP	Screw M4 L=7.4	1
Number	40000344	Lubricating inlet cap	1
	22964001	Bobbin (A)	1
	SM6051400SP	Screw	1
	40172485	Knife unit	1
	11038759	Bobbin case asm.	1
	11038650	Hook asm.	1
	40172417	Btw_lever	1





2-NEEDLE, LOCKSTITCH MACHINES

#### LH-4500C Series

Semi-dry head, 2-needle Lockstitch Sewing System

Seam quality is improved by introducing the separately-driven right and left active tension mechanisms. The needle thread tension is automatically corrected according the sewing speed. Consistently seam quality is, therefore, achieved regardless of changes in sewing speed. The needle thread tension is automatically corrected according to the remaining amount of bobbin thread. Seam quality is, therefore, stabilized even when the remaining amount of bobbin thread has reduced.





**HIGH DIGITAL SMART** 

**PANEL** 

All machine parameter can be adjusted and saved via the operations panel.

**NFC (NEAR FIELD** 

**COMMUNICATION)** 

Using Android Tablet or smart phone

with Juki smart App, machine and

tablet can send and receive data

**USB SLOT** 

# NEEDLE-THREAD ACTIVE TENSION

Needle thread tension which matches sewing conditions given can be set on the operation panel and stored in memory.

#### THE MULTI-LAY-ERED PORTION DETECTION DEVICE

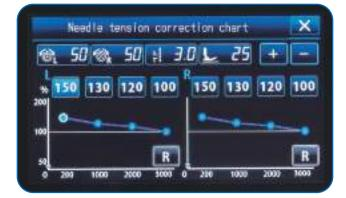
as standard. Consistent stitch pitch is promised, and welltensed seams are produced even when sewing multi-layered portions of material.

#### DIGITAL PRESSER FOOT

The presser foot pressure can be adjusted from panel and corrected according to the sewing speed. The material thickness is detected by sensor.



Improve quality of seeing at start and support thread trimming.





Model name	LH-4578CFF	LH-4578CFS	LH-4578CFS-7	LH-4588CFS-7	LH-4578CFG-7	LH-4588CFG-7
Application	Foundation		Medium-weight		Jeans and heavy	-weight materials
Corner stitching		Not provided		Provided	Not provided	Provided
Lubricating system		Semi-dry / Ho	ok section: Minute-qu	uantity lubrication (ta	nk system)	
Feed system			Needle	feed		
Max. sewing speed			3,000 sti	/min		
Max. stitch length	4 mm		5 mm		7 r	nm
Thread take-up lever	Slide type					
Needle bar stroke	33.4 mm					
Needle thread tension		Indepe	ndent right and left a	ctive tension mechan	ism	
Lift of the presser foot (max.)			13 mi	m		
Needle	DP x 5 #10 (#9 - #16)		DP x 5 #14 (#9 - #16	)	DP x 5 #21	(#16 - #23)
Hook	Vertical-axis large hook (1.8 - fold )					
Free space under the arm	120 mm (height) x 266 mm (distance from machine arm to needle) x 87 mm (height of the jaw section)					
Lubricating oil		JUKI	New Defrix Oil No.1 (	Equivalent to ISO VG	77)	

LH-3528A-7

LH-3528A





LH-3578A

(with large hooks)

(with large hooks)







Semi-dry head, 2-needle Lockstitch Sewing Machine



This is the cutting-edge model 2-needle sewing machine which comes with substantially enhanced mechanisms such as the direct drive mechanism, semi-dry head, new thread tension control mechanism and improved oiling system. All models of the LH-3500A Series are provided with a semi-dry head to eliminate staining with oil from the frame (the needle bar part). The LH-3528A can be switched to bottom feed to further improve the stitch quality.

\*A thread tension control mechanism has been developed for each type of sewing machine in order to achieve the best-suited thread tension for its purpose.

<sup>\*</sup>Two selectable new-method oiling mechanisms.



Model name	LH-3528A-7	LH-3528A	LH-3578A-7	LH-3578A
Application	A: Light-weight, F: Foundation and heav	n, S: Medium-weight, G: Jeans vy-weight	Gi leans and	
Max. sewing speed	3.000 sti/min			
Max. stitch length	5 mm (F ty	/pe: 4 mm)	5 r	nm
Needle gauge	3.2~34.9 mm (1/8"~1-3/8")	2.4~38.1mm (3/32"~1-1/2")	3.2~25.4 mm (1/8"~1")	3.2~38.1 mm (1/8"~1-1/2")
Presser foot	By knee: 13 mm, By hand: 7 mm			
Needle	A: DP×5 (#9) #9~#16 F: DP×5 (#10) #9~#16	S: DP×5 (#14) #9~#16 G: DP×5 (#21) #16~#23	G: DP×5 (#2	21) #16~#23
Thread Trimmer	Yes	No	Yes	No

# 2-NEEDLE, LOCKSTITCH MACHINES

LH-3568A-7

LH-3568A







LH-3588A

(with large hooks)

(with large hooks)











Semi-dry head, 2-needle, Lockstitch Machine with Organized Split Needle Bar

The sewing machine with organized split needle bars is the only sewing machine in the industry that comes with the semi-dry head. It helps reduce poor-quality products due to oil stains even in the case of product items which have corner stitching sections.



<sup>\*</sup>A thread tension control mechanism has been developed for each type of sewing machine in order to achieve the best-suited thread tension for its purpose.



LH-3568A-7

Model name	LH-3568A-7	LH-3568A	LH-3588A-7 (large hooks)	LH-3588A (large hooks)		
Application	S: Medium-weight, G:	Jeans and heavy-weight	G: Jeans and h	eavy-weight		
Max. sewing speed	3.000 sti/min					
Max. stitch length	5 mm					
Needle gauge	3.2-25.4 mm (1/8"-1")					
Presser foot	By knee: 13 mm, By hand: 7 mm					
Needle	S: DPx5 (#14) #9-#16 G: DPx5 (#21) #16-#23					
Thread Trimmer	Yes	No	Yes	No		

<sup>\*</sup>Two selectable new-method oiling mechanisms.



OVERLOCK / SAFETY STITCH MACHINES

#### **MO-6700DA Series**

Semi-dry head, High-speed, Overlock / Safetty Stitch Machine



Maximum sewing speed is increased to 7.000 sti/min. The needle bar mechanism and upper looper mechanism have been redesigned to require no lubrication. The frequency of stain removal or re-sewing is reduced. The most-advanced dry technologies, such as the special surface treatment applied to the major drive unit and the grease feeding method, contribute to higher durability. The machine does not splash oil after a long-period of use.







Blind hemming - MO-6705DA-0D4-210/L121 (L121: Blind stitch hemming attachment)



Gathering - MO-6714DA-BE6-327/S162 (S162: Swing-type gathering device, manual-lever operated)



Rolling in tape - MO-6745DA-FF4-360/N077 (N077: Clean finish top and bottom)



Model name	MO-6704DA MO-6714DA		MO-6716DA			
Stitch type	1-needle overlock	2-needle overlock	Safety stitching			
Max. sewing speed						
Stitch length		1.5~4 mm				
Needle gauge	-	2.0, 3.2 mm	3.2, 4.8, 4.8 + 2.0, 3.2 + 2.0 mm			
Overedging width	1.6, 3.2, 4.0, 4.8 mm	2.0, 3.2, 4.0, 4.8 mm	3.2, 4.0, 4.8, 6.4 mm			
Bottom differential feed ratio	Gathering 1:2 (max. 1:4), Stretching 1:0.7 (max. 1:0.6)					
Needle	DCx27 (excluding some subclass model)					

#### MO-6700DA-30P

Semi-dry head, High-speed, Overlock / Safety Stitch Machine / Anti-Puckering

The sewing machine is fully equipped with adjusting provisions to effectively prevent puckering of difficult-to-sew materials or new generation materials. The operator is able to produce beautifully finished high-quality seams without conducting difficult adjustments.

The focus on feed and feed timing have been selected to offer optimum conditions for sewing light-weight materials.

The machine comes as standard with a low-pressure presser foot that is exclusively designed for light-weight materials and is able to remarkably handle small curves of the material. The presser foot helps the operator control lighter-weight material smoothly on the machine.

It is equipped with semi-dry technology as it is on MO-6700DA that ensures oil-stain-free sewing.

Model name	MO-6716DA-DE4-30P	MO-6716DA-FF4-30P			
Max. sewing speed	7.000 sti/min				
Stitch length	4 n	nm			
Needle gauge	3.2 mm	4.8 mm			
Over Edging width	4 mm	4.8 mm			
Bottom differential feed ratio	1:0.7	- 1.2			
Needle	DC x 2	27 #11			



MO-6716DA



The feed mechanism feeds double chainstitch looper thread with consistency, even under a low tension. (Safety stitch machine)

#### **MO-6800S Series**

High-speed, Overlock / Safety Stitch Machine

The MO-6800S Series responds to various kinds of sewing materials and processes, producing delicate and beautiful soft-to-the-touch seams while further reducing operating noise as well as increasing durability. This advanced overlock / safety stitch machine is easier to use and promises superior cost-effectiveness.

Model name	MO-6804S	MO-6814S	MO-6816S				
Stitch type	1-needle overlock	2-needle overlock	Safety stitching				
Max. sewing speed		7.000 sti/min					
Stitch length	0.6~3.8 (4.5) mm						
Needle gauge	_	2.0 mm	3.0, 5.0 mm				
Overedging width	1.5, 4.0 mm	3.0, 4.0 mm	4.0, 5.0, 6.0 mm				
Differential feed ratio	For gathering 1:2 (Max. 1:4), For stretching 1:0.7 (Max.						
Needle	DC×27 (ex	DC×27 (excluding some subclass model)					



MO-6816S

#### **OVERLOCK / SAFETY STITCH MACHINES**

# MO-6800D

Semi-dry-head, High-speed, Overlock / Safety Stitch Machine

This is a semi-dry head overlock machine available in 1.2 or 3 needles. It has been developed to eliminate problems with oil leakages or splashing.

This model of sewing machine has been developed while inheriting JUKI's advanced "dry" technology. JUKI is happy to launch the product which responds to customers' concern about oil stains on the fabric.





MO-6814D

Model name	M0-6804D	M0-6814D	M0-6816D	M0-6843D	
Stitch Type	1-needle Overlock	2-needle Overlock	Safety stitching	3-needle safety stitching	
Max. Sewing Speed	7.000 sti/min				
Overedging Width	4.0 mm	2.0, 3.0, 4.0 mm	4.0, 5.0 mm	3.0 mm	
Needle		DC:	x27		
Lift of the Presser Foot	7 mm				
Lubrication	Automatic				

# MO-6800S/DD10, DD22, DD23

Direct-drive, High-speed, Overlock/Safety Stitch Machine

#### MO-6800D/DD10, DD22, DD23

Semi-dry-head, Direct-drive, High speed, Overlock/Safety Stitch Machine

The sewing machine is a direct drive type in which a control box and an operation panel are integrated with the machine head. The machine achieves a practical maximum sewing speed of 7,000sti/min The MO-6800D/DD series are eliminated oil stains on the sewing product with "dry" technology.



Eye guard with open/close sensor



Presser foot arm with an open/close sensor



Automatic thread trimmer



MO-6816D

Model name	MO-6800S/DD10, 22, 23					MO-6800D	/DD10, 22, 23	
Model Halle	MO-6804S	MO-6814S	MO-6816S	MO-6843S	MO-6804D	MO-6814D	MO-6816D	MO-6843D
Stitch Type	1-needle Overlock	2-needle Overlock	Safety stitching	3-needle safety stitching	1-needle Overlock	2-needle Overlock	Safety stitching	3-needle safety stitching
Needle gauge	-	2.0 mm	3.0, 5.0 mm	3.0 + 2.0, 5.0 + 2.0 mm	-	2.0 mm	3.0 mm	5.0+2.0 mm
Dry type	_	_	_	_	Semi-dry	Semi-dry	Semi-dry	Semi-dry
Max. Sewing Speed				7.000	sti/min			
Stitch length				0.6~3.8	(4.5) mm			
Overedging Width	1.5, 4.0 mm	3.0, 4.0 mm	4.0, 5.0, 6.0 mm	3.0 mm	4.0 mm	2.0, 3.0, 4.0 mm	4.0, 5.0 mm	3.0 mm
Bottom differential feed ratio			Gather	ing 1:2 (Max. 1:4), (	Stretching 1:0.7	(Max. 1:0.6)		
Needle bar stroke				24.	5mm			
Inclination angle of the needle				2	20°			
Weight of the machine head		27 kg						
Needle	DCx27 (excluding some subclass model)							
Lift of the Presser Foot	7 mm							
Max. presser foot pressure				63.7N	(6.5kgf)			
Micro-lifter				Op	otion			

Model	Direct-drive motor Integrated head / panel	Sensor control	side cutter	Chain-off the thread trimming device	Auto-lifter	Chain-off thread suction device	Remarks		
	integrated flead / parier		integrated flead / parier conti		Pneumatic	Pneumatic	Pneumatic	Pneumatic	
DD10	•	_	*	*	*	*	术: Can be retrofitted		
DD22	•	2-point sensor	•	-	•	•	Mith daying		
DD23	•	<ul><li>3-point sensor</li></ul>	_	•	•	•	With device		

# MO-6900S Series

# **MO-6900R Series**

(variable top-feed)



#### Super-high-speed, Overlock / Safety Stitch Machine

Since the machine comes with a needle-thread take-up mechanism as well as a looper thread take-up mechanism, to offer upgraded responsiveness from light- to heavy-weight materials with a lower applied tension, it achieves well-tensed soft-feeling seams that flexibly correspond to the elasticity of the material at the maximum sewing speed of 8.000 to 8.500 sti/min.





Model name	MO-6904S	MO-6914S	MO-6916S	MO-6904R	MO-6914R	MO-6916R
Stitch type	1-needle overlock	2-needle overlock	Safety stitching	1-needle overlock	2-needle overlock	Safety stitching
Max. sewing speed	8.500 sti/min	8.000 sti/min		8.000 sti/min 7.000 sti/min, 6.000 sti/min		min
Stitch length	0.8~4 mm	1.5~4 mm	0.8~4 mm	1.5~4 mm		
Needle gauge	_	2.0, 2.4, 3.2 mm	2.0, 3.2, 4.0, 4.8, 4.8+2.0 mm	-	2.0 mm	3.2, 4.8, 4.8+2.0 mm
Overedging width	1.6, 3.2, 4.0, 4.8 mm	3.2, 4.0, 4.8 mm	3.2, 4.0, 4.8, 6.4 mm	3.2, 4.0, 4.8, 6.4 mm	3.2, 4.0 mm	3.2, 4.0, 4.8, 6.4 mm
Differential feed ratio	Gathering 1:2 (max. 1:4), Stretching 1:0.7 (max. 1:0.6)					
Needle	DC×27 (excluding some subclass model)					

# **MO-6900J Series**

(variable top-feed)



# **MO-6900G Series**

#### (bottom-feed)

Overlock / Safety Stitch Machine for Extra Heavy-weight Materials

The machine incorporates a mechanism and parts that are optimum for the sewing of extra heavy-weight materials, such as an extra high-lift type upper looper, tractor foot and coarse type feed dog. It demonstrates an excellent performance ability in the sewing of various kinds of heavy-weight materials such as jeans, raised fabric materials, mats and carpets.



MO-6916J

Model name	MO-6904J	MO-6914J	MO-6916J	MO-6904G	MO-6914G	MO-6916G	
Stitch type	1-needle overlock	2-needle overlock	Safety stiching	1-needle overlock	2-needle overlock	Safety stitching	
Max. sewing speed		6.000 sti/min					
Stitch length	2.5~5 mm	2.5~4 mm	2.5~	5 mm	2.5~4 mm	2.5~5 mm	
Needle gauge	_	2.6 mm	4.8 mm	-	2.6 mm	4.8 mm	
Overedging width	4.8 mm	6.4 mm	4.8, 6.4 mm	4.8, 10.0, 18.0 mm	6.4 mm	4.8, 6.4 mm	
Differential feed ratio	Gathering 1:1,75 (max. 1:3.8) Stretching 1:0.7 (max. 1:0.6)	Gathering 1:2 (max. 1:3.8) Stretching 1:0.8 (max. 1:0.6)	Gathering 1:1.75 (max. 1:3.8) Stretching 1:0.7 (max. 1:0,6)	Gathering 1:1.75 (max. 1:3.8) Streching 1:0.7 (max. 1:0.6)	Gathering 1:2 (max. 1:3.8) Streching 1:0.8 (max. 1:0.6)	Gathering 1:1.75 (max. 1:3.8) Streching 1:0.7 (max. 1:0.6)	
Needle	DO×5 (excluding some subclass model)						

# **MO-6900C Series**

Super-high-speed, Cylinder-bed, Overlock Machine

The machine provided with a small-in-diameter cylinder bed, is capable of run stitching or blind-hemming tubular materials, such as sleeve cuffs, with ease.

Model name	MO-6904C	MO-6914C	
Stitch type	1-needle overlock	2-needle overlock	
Max. sewing speed	8.000 sti/min		
Stitch length	0.8~3.5mm		
Needle gauge	-	2.0 mm	
Overedging width	3.2, 4.0, 4.8 mm	3.2, 4.0 mm	
Bottom differential feed ratio	Gathering 1:2.3 (max.	1:4.5), Streching 1:0.8	
Needle	DC:	×27	



MO-6914C

#### MO-6914C-BD6-307/X81028

(variable top-feed type)

High-speed, Cylinder-bed, 2-needle Overlock Machine

The machine comes with the top feed dog that moves along an ideal locus. The feed dog securely catches the material and allows the multi-layer portion of a material to be fed under it with consistency. In addition it helps finish uniform seams while preventing the presser foot from jumping and smoothly feeds the material without fail.

Compact-shape of the cylinder effectively prevents the material from being fed unevenly and from twisting in various kinds of sewing of tubular materials e.g., joining sleeve cuffs of which diameter is small and blind hemming long materials.









Model name	MO-6914C-BD6-307/X81028
Stitch type	2-needle overlock
Max. sewing speed	7.000 sti/min (longitudinal stroke of top feed dog is 6 mm or less) 6.000 sti/min (longitudinal stroke of top feed dog is 6~8.5 mm)
Stitch length	0.8~3.5 mm
Needle gauge	2.0 mm
Overedging width	3.2 mm
Bottom differential feed ratio	For gathering 1:2.3 , For stretching 1:0.8
Needle	DC×27

		Overlock and Safety Stich Devices	
Model	Item Name	Description	Item Number
	T053	Pneumatic type flat cutter	70000081
	T054	Pneumatic type side cutter	70000082
	MC904/MC-4	Chain-off thread suction device for Clutchmotor user	70000083
	MC907/MC-4	Chain-off thread suction device for Servomotor user	70000102
	MC905/AK-52	Chain-off thread suction device with auto-lifter for Clutchmotor user	70000084
	MC908/AK-52	Chain-off thread suction device with auto-lifter for Servomotor user	70000103
	MC906/MC-8	Cloth chips & chain-off thread suctiion device for Clutchmotor user	70000085
	MC909/MC-8	Cloth chips & chain-off thread suctiion device for Servomotor user	70000104
	MC910/MC-9	Cloth chips & chain-off thread suctiion device with auto lifter for Clutchmotor user	70000106
	MC911/MC-9	Cloth chips & chain-off thread suctiion device with auto lifter for Servomotor user	70000107
	S206	Swing-type gathering device (interlocked with pedal/for overlock machine)	70000089
	S207	Swing-type gathering device (interlocked with pedal/for overlock machine) DF6	70000090
	Z892	Swing-type gathering device (interlocked with pedal/for overlock machine) FF6	70000091
MO-6700 & MO-6800	Z892	Backlatching function for single needle (0E6) user	70000086
	Z893	Backlatching function for double needle (BD4) user	70000087
	Z894	Backlatching function for double needle (BE4) user	70000088
	Z065	Angle knife for overlock	70000092
	Z067	Angle knife for safety stitch machine	70000092
	N079		70000093
		Fold double & attaching reinforcement tape binder for safety stitch machine (DF6)	70000094
	N080	Fold double & attaching reinforcement tape binder for safety stitch machine (FF6)	
	G35	Pressure foot for attaching zipper for single needle overlock machine	70000097
	R040	Tape stand for spin tape	70000098
	Q143	Tape guide for G44	40159863
	R037	Tape Stand	70000100
	H253	Cloth edge guide ruler for overlock machine	40159861
	H254	Cloth edge guide ruler for safety stitch machine	40159862
MO-6845S	N075	Clean finish top and bottom, Reinforcement tape attachment binder for MO-6845S	70000105
	MC4	Pneumatic suction of chain-off, pedal activate	83012401
	MC5	Pneumatic suction of chain-off	83012419
	MC8	Pneumatic suction of chain-off and chip	83012443
MO-6900 Series	MC9	Pneumatic suction of chain-off and chip, footlifter for T039/041/042	83012443
	MC24	Pneumatic chain-off thread & cloth chips for T040	MC24
	MC38	Pneumatic suction of chain-off and chip for T043	29163706
	MC39	Pneumatic suction of chain-off and chip, footlifter for T043	29163706
MO-6900S		Electromagnetic one-touch chopper MO-6900S	40044156
MO-6900R	TOOO	Electromagnetic one-touch chopper MO-6900R	40044158
MO-6900G	T039	Electromagnetic one-touch chopper MO-6900G	40044160
MO-6900J		Electromagnetic one-touch chopper MO-6900J	40044162
MO-6900S		Automatic chain-off trimmer MO-6900S semi-sunken	40043897
MO-6900S		Automatic chain-off trimmer MO-6900S full-sunken	40043899
MO-6900R		Automatic chain-off trimmer MO-6900R semi-sunken	40043901
MO-6900R		Automatic chain-off trimmer MO-6900R full-sunken	40043903
MO-6900G	T040	Automatic chain-off trimmer MO-6900G semi-sunken	40043905
MO-6900G		Automatic chain-off trimmer MO-6900G full-sunken	40043907
MO-6900J		Automatic chain-off trimmer MO-6900J semi-sunken	40043909
MO-6900J		Automatic chain-off trimmer MO-6900J full-sunken	40043911
MO-6900S		Pneumatic flat cutter MO-6900S	40075885
MO-6900R	T041S	Pneumatic flat cutter MO-6900R	40060703
MO-6900S	T042S	Pneumatic side cutter MO-6900S	40045967
MO-6900S	T043	Pneumatic side cutter MO-6900C	MAT043000A0
MO-6900R	T045	Pneumatic side cutter MO-6900R	MAT045000A0
MO-6900R	T048	Pneumatic flat cutter MO-6904G, MO-6914G	MAT048010A0
MO-6904G, MO-6914G		Pneumatic flat cutter MO-6904J, MO-6914J	MAT048010B0
MO-6916G	T050	Pneumatic flat cutter MO-6916G	MAT050010A0
MO-6916J		Pneumatic flat cutter MO-6916J	MAT050010B0
	Curl Preventing I	Binder (MO) Air Type	70005429

# **MO-6800 Consumable Kit**

MO-6800		Description	Quantity
Kit P/N	40160620	KIT_PARTS	1 set
Construction Part Numbers	70000405	LOWER LOOPER	2
	70000505	E SCREW	2
	70000229	UPPER KNIFE	10
	70000510	E SCREW	10
	70000399	LOWER KNIFE	20
	70000517	E SCREW	20







ZIGZAG STITCHING MACHINES

#### LZ-2290C-7



#### Semi-Dry head, Digital Zigzag Stitching Sewing System

The LZ-2290C series has two specifications of full digital and digital. In the full digital specification, Vertical, Horizontal feeding mechanism are motorized to allow simplified parameter adjustments via the control panel. Feed timing which traditionally requires long duration of adjustment can now be simply changed via the control panel. System also allows changes from (Soft  $\Leftrightarrow$  Standard  $\Leftrightarrow$  Hard) settings based on the process suitability. Also, fabric slip prevention feeding locus can be changed to further increase range of workable material.





LZ-2290C

















#### Hook timing adjustment mode





Model name	LZ-2290CF-7	LZ-2290CS-7
Туре	Full Digital Type	Digital Type
Max. sewing speed	5.000 sti/min	
Max. zigzag width	8 mm	
Max. stitch length	5 mm	
Number of patterns for standard stitching	11 types / 20 patterns	
Custom pattern memory capacity	200 patterns	
Needle	DP×5(#10), 438(Nm75)	

#### LZ-2280A

High-speed, 1-needle, Lockstitch, Zigzag Stitching Machine (standard zigzag / standard wider zigzag)

The standard zigzag stitching machine which creates softly finished seams. The needle rocking mechanism is provided with a triangular cam which helps produce beautiful seams with consistency.

Model name	LZ-2280AA	LZ-2280AB
Stitch system	Standard zigzag	Standard wider zigzag
Stitch pattern	<b>~</b>	
Max. sewing speed	5.000 sti/min	
Max. zigzag width	5 mm	8 mm
Max. stitch length	2.5 mm	5 mm
Needle	134 SUK (Nm70)	



LZ-2280A

#### LZ-2284A-7







High-speed, 1-needle, Lockstitch, Zigzag Stitching Machine (with standard / 3-step zigzag stitching pattern changeover function)

Designed to handle both standard and 3-step zigzag stitching, the machine offers increased availability. The sewing machine starts up swiftly and promises increased stop accuracy, thereby demonstrating improved responsiveness.

Model name	LZ-2284A-7, 2284A	
Stitch system	Standard / 3-step zigzag	
Stitch pattern	$\wedge \wedge \leftrightarrow \wedge \wedge$	
Max. sewing speed	5.000 sti/min	
Max. zigzag width	10 mm (standard) / 10 mm (3-step)	
Max. stitch length	2.5 mm	
Needle	134 SUK (Nm70)	
Thread Trimmer	Yes / No	



LZ-2284A-7



Please scan here to see a video

#### LZ-2287A

High-speed, 1-needle, Lockstitch, Zigzag Stitching Machine (with 3-step zigzag / scallop stitching pattern changeover function)

Designed to handle both 3-step zigzag and scallop stitching, the machine offers increased availability.

Model name	LZ-2287A	
Stitch system	3-step zigzag / scallop	
Stitch pattern	<b>→</b> //***/	
Max. sewing speed	5.000 sti/min	
Max. zigzag width	10 mm	
Max. stitch length	2.5 mm	
Needle	134 SUK (Nm70)	



LZ-2287A

#### LZ-2284C-7

High-speed, Cylinder-bed, 1-needle, Lockstitch, Zigzag Stitching Machine (with standard / 3-step zigzag stitching pattern changeover function)

The cylinder bed zigzag stitch machine is best suited to the circular stitching processes of tubular products such as girdles, shorts and swimwear.

Model name	LZ-2284C-7
Stitch systerm	Standard / 3-step zigzag
Stitch pattern	$\wedge \wedge \leftrightarrow \wedge \wedge$
Max. sewing speed	5.000 sti/min Standard zigzag: zigzag width of 5 mm or less 3-step zigzag: zigzag width set to 8 mm or less
Max. zigzag width	Standard zigzag: 8 mm, 3-step zigzag: 10 mm
Max. stitch length	Standard zigzag: 2.5 mm, 3-step zigzag: 2 mm
Peripheral dimension of the cylinder section	322 mm
Needle	438 (#75), DP×5 (#10)
Thread Trimmer	Yes



LZ-2284C-7

#### LZ-271

(for embroidering only)

#### **LZ-391N**


1-needle, Lockstitch, Zigzag Stitching Machine and Embroidering Sewing Machine

The machine is capable of embroidering names and marks on sewing products, as well as zigzag stitching, by simply changing the throat plate. When using this machine for zigzag stitching, the zigzag width and stitch length can be changed so that many different types of zigzag stitch can be sewn.

Model name	LZ-271	LZ-391N
Max. sewing speed	2.000 sti/min (with zigzag width is set to 10 mm) 1.700 sti/min (with zigzag width is set to 12 mm)	
Needle bar stroke	33.4 mm	
Zigzag width	0~12 mm	
Stitch length	-	Max. 5 mm
Needle	DB×1B (#11) #9~#18	DB×1B (#14) #9~#16



LZ-391N



### **DP-2100**

Computer-controlled, Dry-head, Lockstitch Sleeve Setting Machine with Multi-programming Device

The machine is the culmination of JUKI's leading edge technologies to enable a sleeve setting process, which is the most difficult of all sewing processes, thereby more easily achieving upgraded seam quality. The machine comes with a newly developed belt feed mechanism that offers excellent responsiveness to materials and ease of their handling.

Model name	DP-2100
Max. sewing speed	3.500 sti/min (feed pitch 1.5~4.0 mm)
Stitch length (both top and bottom)	1.5~6 mm
Amount of the alternating vertical movement of the presser foot and walking foot	Max. 3.5 mm
Number of programs that can be input	99 programs
Number of steps that can be input (for one program)	30 steps
Needle	DP×17#10~#14



DP-2100







Alternating vertical movement mechanism



Active tension mechanism

### LT-591


1-needle, Lockstitch, Post-bed type Basting Machine

This model is a specially developed machine to increase the sewing efficiency of basting process.

Model name	LT-591
Max. sewing speed	600 sti/min
Max. stitch length	Free
Needle	TV×7 (#14)



LT-591



### MF-7500D-U11

### MF-7500D-U11

MF-7500D-U11/UT

(semi-dry head)



### MF-7500D/X83047

MF-7500D/X83068

(double gauge)



### MF-7500D/X83048

(double gauge)

High-speed, Flat-bed, Top and Bottom Coverstitch Machine (universal type)

The machine can be used for the hemming process of the sleeves and bottoms of T-shirts and for the covering process for sportswear and knitwear.

The front cover is trimmed to allow operators to bring their hands closer near the needle entry area, thereby increasing work efficiency in the covering process, etc.

The MF-7500/X83068 is available in booth high speed and dry head types but without thread trimming.

Model name	MF-7500D/U11	
Max. sewing speed	5.000 sti/min	
Needle gauge	5.6, 6.0, 6.4 mm	
Stitch length	1.2~3.6 mm	
Needle	UY128GAS (#10S) #9S~#12S	



MF-7523-U11/UT









MF-7500D-C11

(semi-dry head)

High-speed, Flat-bed, Top and Bottom Coverstitch Machine (collarette attaching)

This model is best suited for attaching collarettes on underwear, briefs and knitwear. Ease of use is further improved by using the electromagnetic type tape cutter (TC16).



Model name	MF-7500D-C11	
Max. sewing speed	5.000 sti/min	
Needle gauge	4.0, 5.6, 6.4 mm	
Stitch length	1.2~3.6 mm	
Needle	UY128GAS (#10S) #9S~#12S	



MF-7523D-C11







### MF-7500D-E11

#### (semi-dry head)

High-speed, Flat-bed, Top and Bottom Coverstitch Machine (elastic lace attaching with right hand fabric trimmer)

The machine is intended for the elastic lace attaching of shorts, lingerie and foundations. The right hand fabric trimmer cuts the multi-layered section of joined seams without fail to achieve uniformly and beautifully finished seams, with the seams and material-edge aligned.

Model name	MF-7500D-E11	
Max. sewing speed	5.000 sti/min	
Needle gauge	4.0, 5.6, 6.4 mm	
Stitch length	0.9~3.6 mm	
Needle	UY128GAS (#10S) #9S~#12S	



MF-7523-E11







Ladies' inner wear

### MF-7900D-U11

### MF-7900D-U11/UT

(semi-dry head)

(semi-dry head)





High-speed, Cylinder-bed, Top and Bottom Coverstitch Machine (universal type)

The machine can be used for the hemming process of the sleeves and bottoms of T-shirts and for the covering process for sportswear and knitwear.

The front cover is trimmed to allow operators to bring their hands closer near the needle entry area, thereby increasing work efficiency in the covering process, etc.

Model name	MF-7900D-U11
Max. sewing speed	5.000 sti/min
Needle gauge	4.0, 5.6, 6.4 mm
Stitch length	0.9~3.6 mm
Needle	UY128GAS (#10S) #9S~#12S



MF-7923-H11-U11/UT











### MF-7900D-H22,23

### MF-7900D-H22,23/UT

(semi-dry head)

(semi-dry head)





High-speed, Cylinder-bed, Top and Bottom Coverstitch Machine (hemming with left hand fabric trimmer)

This model is best suited to hemming processes for sleeves and the bottoms of T-shirts, Polo shirts, etc. It comes with a left hand fabric trimmer for trimming fabric in parallel, at all times, to the seam with consistency. The upper knife stroke can be adjusted with ease.

Model name	MF-7900D-H22,23	
Max. sewing speed	5.000 sti/min	
Needle gauge	4.8, 5.6, 6.4 mm	
Stitch length	0.9~3.6 mm	
Needle	UY128GAS (#10S) #9S~#12S	



MF-7923D-H23/UT








### MF-7900D-H24/UT MF-7900D-H25/UT

(with sliding presser foot)

Semi-dry head, Cylinder-bed, Top & Bottom Coverstitch Machine (hemming with left hand fabric trimmer, for extra light-weight materials)

The machine is best-suited for the hemming of stretchy new material such as T-shirts, underwear and sportswear, etc. The machine produces seams with no semi-cylindrical swells by performing sewing while making the feeding lengths of the right and left needle threads equal. The sliding presser foot prevents the material hem from twisting during sewing and further eliminates oblique-feeding of the material in terms of its texture.

Model name	MF-7900D-H24	MF-7900D-H25
Max. sewing speed	5.000 sti/min	
Needle gauge	3.2, 4.0, 5.6 and 6.4 mm	
Stitch length	0.9~3.6 mm	
Needle	UY128GAS (#10S) #9~#12S	



MF-7923D-H24/UT






New Material

### MF-7900DR-H24 Series

Semi-dry head, Cylinder-bed, Bottom Coverstitch Machine with digital type top feed. For hemming.

The machine is provided with the digital type top feed mechanism. This mechanism prevents problems, such as twist of fabric, uneven material feed, skew of grain and stitch gathering on multi-layered sections of material, which are likely to occur when sewing elastic materials, thereby achieving stable seam quality.

Model Name	MF-7900DR-H	
Max. sewing speed	5.000 sti/min	
Stitch type	bottom covering stitch	
Feed mechanism	Digital type top feed	
Stitch length	0.9 mm~3.6 mm	
Needle	UY128GAS #9S~12S(#10S)	



MF-7913DR-H24-E64





Please scan here to see a video

### MF-7900D-E11

### MF-7900D-E11/UT

(semi-dry head)

(semi-dry head)



High-speed, Cylinder-bed, Top and Bottom Coverstitch Machine (elastic band attaching with right hand fabric trimmer)

This model is best suited to endless flat elastic band sewing processes for briefs, boxer briefs, etc. The right hand fabric trimmer trims the fabric, even at a multi-layered joined part, to produce a beautiful finish with the seam and fabric edge aligned with consistency. The right hand fabric trimmer mechanism is a unit-structure to permit easy installation / removal. This contributes to easier adjustments, such as looper aligning.

Model name	MF-7900D-E11	
Lubrication	Automatic (frame: no lubrication)	
Max. sewing speed	5.000 sti/min	
Needle gauge	5.6 mm	
Stitch length	0.9~3.6 mm	
Needle	UY128GAS (#10S) #9S~#12S	



MF-7913D-E11







MF-7200D-U10

MF-7200D-U10/UT

(universal type)

MF-7200D-K10

MF-7200D-K10/UT

(covering)

Semi-dry-head, Small-cylinder-bed, Top and Bottom Coverstitch Machine

The small cylinder-bed and semi-dry head features have been achieved while placing priority on ease of use.

Outer circumference of the cylinder section is 176 mm! The cylinder has the industry's smallest diameter.

The outer circumference of the cylinder section has been reduced to 176 mm. This allows the sewing machine to easily sew conventionally hard-to-sew small-in-diameter tubular parts such as the sleeve cuffs of sportswear and ladies' cut-and-sewn wear and the necklines of children's wear.

Model name	MF-7200D	
Lubrication	Automatic (frame: no lubrication)	
Max. sewing speed	4.000 sti/min	
Needle gauge	5.6, 6.4 mm	
Stitch length	Max. 4.2 mm	
Needle	UY128GAS (#10S) #9S~#12S	



MF-7223D-U10

### **UT51**

Electromagnetic needle thread/looper thread trimming device / Auto-lifter

It is an electromagnetic needle thread / looper thread trimming device / Auto-lifter. The machine does not need an air compressor to achieve easy layout changing.



Electromagnetic needle thread / looper thread trimming device



Presser lifter drive mechanism magnet Thread trimmer drive mechanism magnet


### **UT52**

Electromagnetic needle thread / looper thread trimming device / Auto-lifter

It is an electromagnetic needle thread / looper thread trimming device / Auto-lifter with cloth puller.



Electromagnetic needle thread / looper thread trimming device



Presser lifter drive mechanism magnet
Thread trimmer drive mechanism
magnet

### **UT53**

Electromagnetic type bottom thread trimming device + Electromagnetic type wiper / Auto-lifter

This is an electromagnetic type bottom thread trimming device / auto-lifter. It is used for processes which do not need top covering.

Pneumatic type bottom thread trimming device + Electromagnetic type wiper / Auto-lifter

This is a pneumatic type bottom thread trimming device / autolifter. It is used for processes which do not need top covering.

**UT55** 

### **UT57**

Pneumatic type needle thread / looper thread trimming device / Auto-lifter

It is a pneumatic type needle thread / looper thread trimming device / Auto-lifter. Since the automatic lift of the presser foot and automatic thread trimming can be activated by lightly depressing the pedal, work efficiency is dramatically increased. The air blow type wiper is supplied with the sewing machine as an accessory.

#### **UT59**

Pneumatic type top and bottom thread trimming device with thread-fray-prevention function

It is the state-of-the-art function to make the thread-fray-prevention at the end of sewing more reliable.

UT59 cannot be attached to the machine as a device.

Please order with the machine head.



Pneumatic type needle thread / looper thread trimming device.



Presser lifter drive mechanism air cylinder. Thread trimmer drive mechanism air cylinder.



By making the pitches shorter at the end the thread won't be easily loosened.



By making a knot at the end of sewing the thread won't be frayed.

### **SS11**

#### Short stitch device: Part No.70004376

This is a device for preventing the thread from coming undone at the end of sewing. The device is able to sew condensation stitches by the number specified as desired. It prevents the needle thread from being poorly tensed, which is likely to occur in cases where the amount of condensation is reduced.



MF-7900

### **PL12**

#### Cloth puller: Gear type

This is a gear type cloth puller. It helps feed difficult-to-feed materials to assist smooth sewing.

(Example: Attaching flat elastic bands)



Pneumatic type needle thread / looper thread trimming device

### **PL13**

#### Cloth puller: Flat type

This is a flat type cloth puller. It helps feed soft material which requires a higher feeding force to assist sewing.

#### (Example: Hemming)



Presser lifter drive mechanism air cylinder Thread trimmer drive mechanism air cylinder

Item Name	Description	Item Number
MC37	Pneumatic suction device electromagnetic valve	40024640
MC40	Pneumatic suction device mechanical valve	40024641
TC16A	Electromagnetic tape cutter for C11	70002754
TC16A	Electromagnetic tape cutter for E11	70002757
TC16C	Electromagnetic tape cutter for C11 with servo motor	70002756
TC16C	Electromagnetic tape cutter for E11 with servo motor	70002759
TC13A	Tape Cutter with controller for C10 type	40028805
TC13A	Tape Cutter with controller for C10 type	40028805
TC13A	Tape Cutter with controller for E10 type	40028808
TC13C	Tape Cutter for Servo Motor for C10 type	40028807
TC13C	Tape Cutter for Servo Motor for E10 type	40028810

### MF-3620

# 4-needle, Feed-off-the-arm, Flatseamers, Top and Bottom Coverstitch Machine

A direct-drive servomotor has been introduced as an addition to the MF Series of JUKI sewing machines. The enhanced responsiveness of the MF-3620 gives the operator complete control over the material when sewing curved sections. The thread take-up mechanism arranged on the outside of the arm prevents the entry of oil splashes and dust. The MF-3620 is also configured with JUKI's unique oil-thrower mechanism to protect the looper section from oil infiltration.

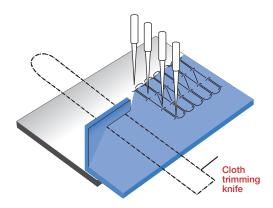
Model name	MF-3620-B (direct-drive type)
Application	Light- to heavy weight (knit)
Max. sewing speed	4.200 sti/min
Stitch length	1.6~2.5 mm (standard 2.1 mm)
Needle gauge	5.2, 6.0 mm
Needle	FL×118GCS (#10S) #9S~#12S
Retainer needle	FLG-8 (#8) #8~#11



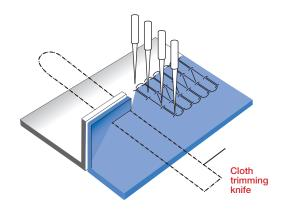
MF-3620



Please scan here to see a video



MF-3620L100 subclass is suited to a variety of different materials and has cloth trimmer on one side.



MF-3620L200 subclass is suited to light weight materials and has cloth trimmer on both sides.

	Devices for MF-3620	
Item Name	Description	Item Number
40074700/40074164	Head Mount-Base and Space for MF-3620 (DD type A)	40074164
Autolifter	Pneumatic footlifter MF-3620	40074870
Chopper	Pneumatic chainoff cutter MF-3620	40074871
Suction	Pneumatic suction MF-3620	40074872

Item name	Item code
AIR HEMMER AH8 for H25	40176608
AIR HEMMER AH8_A	40173484
CURL PREVENTING BINDER (MF) AIR TYPE	70005385



MH-481-5

MH-481







MH-484-5

MH-484

(differential-feed)

(differential-feed)







(bottom and variabletop-feed)





The machine comes with a thread spreading mechanism and an adjustable needle guard to prevent stitch skipping. The thread clamp mechanism, tension release mechanism and needle thread draw-out mechanism enable the machine to leave thread of a uniform length after thread trimming, and prevent slip-off of the needle thread. All of these mechanisms contribute to upgraded sewing.



MH-481-5

Model name	MH-481-5, 481	MH-484-5, 484	MH-486-5
Max. sewing speed	5.500	sti/min	4.500 sti/min
Stitch length	1~4 mm	Main feed: 1~4 mm Differential feed: 1~5.6 mm	1~5 mm
Presser foot	By knee	: 10 mm	By knee: 7 mm
Needle	TV×7 (#11) #9~#18		TV×7 (#11) #9~#21

MH-380

MH-382

(parallel 2-needle)

(tandem 2-needle)

High-speed, Flat-bed, 2-needle Double Chainstitch Machine

Accurate stitching performance and durable finished seams are particularly necessary in the chainstitching process. JUKI ensures high-quality sewing with a higher degree of consistency with its unique looper mechanism and consistent condensation stitching mechanism.

Model name	MH-380, 382
Max. sewing speed	6.000 sti/min
Stitch length	1~4 mm
Presser foot	By knee: 10 mm
Needle	TV×7 (#14) #9~#21



MH-380, MH-382

### **MS-1261A DWS**

High-speed, feed-off-the-arm, 3-needle double chainstitch sewing system (Digital workstation)

JUKI MS-1261A/DWS machine with low-tension sewing system produces high-quality seams with ease and consistency. Through improvements to the feed locus bending of the needle can be prevented. Machine is equipped with belt-type digital cloth puller, chain-off thread cutter, needle cooler, LED hand light as standard and an energy-saving high-powered direct-drive motor.

Model name	MS-1261A/ DWS	MS-1261AM/ DWS
Application	Heavy- ty extra heavy-weight	Medium- ty extra heavy- weight
Max. sewing speed	5.50	0 sti/min
No. of needle	3	
Needle	UY130GS (standard) / Nm140 (#22)	
Feed	Bottom feed	
Needle gauge	33.2 mm	
Stitch length	1.4~4.2 mm	
Lift of the presser foot	10 mm	
Needle	UY128 GAS#16~#22 (Standart #21)	UY128 GAS#16~#22 (Standart #19)



MS-1261A DWS

### MS-1190

(2-needle, for light- to medium weight)



## MS-1261

(3-needle, for heavy-weight)



Feed-off-the-arm, Double Chainstitch Machine

Thanks to the thread guide located between the needle bar thread take-up and the intermediate tension release lever, the timing to tense the needle thread can be decreased.


As a result, the machine is capable of beautiful stitches with a soft appearance even when heavy-weight material is used.

Model name	MS-1190	MS-1190M
Application	Light-weight	Medium-weight
Max. sewing speed	4.000	sti/min
Needle gauge	3.2 mm (1/8")-	-6.4 mm (1/4")
Stitch length	1.2~3	.2 mm
Needle	TV×64-NY (#12) #8~#14 B-64 (Nm80) Nm60~Nm90	TV×64-NY (#16) #12~#19 B-64 (Nm100) Nm80~Nm120

Model name	MS-1261M	MS-1261
Application	Medium- to heavy- weight	Extra heavy-weight
Max. sewing speed	3.600	sti/min
Needle gauge	5.6 mm (7/32")	~9.6 mm (3/8")
Stitch length	1.4~4	.2 mm
Needle	UY128GAS-NY (#19) #16~#22 UY128GAS (Nm120) Nm100~Nm140	UY128GAS-NY (#21) #16~#22 UY128GAS (Nm130) Nm100~Nm140



MS-1261/ V045





### MS-3580

#### Feed-off-the-arm, 3-needle Double Chainstitch Machine

This machine demonstrates increased feed efficiency to handle extra heavy weight 16-ply denim. Engineered with extra feeding strength for seaming the inside of jeans. The machine is best suited for lap seaming jeans, denim jackets, work uniforms, etc. constructed of heavy weight materials.

Model name	MS-3580S*1SN	MS-3580S*0SN
Application	Medium- to heavy-weight: jeans, denim jackets, work uniforms, etc.	
Max. sewing speed	4.500	sti/min
Stitch length	2.1~3.6 mm (sta	andard 3.2 mm)
Needle	UY130GS (standard) / Nm140 (#22)	
Top feed roller width	11.9 mm	
Feed adjusting	Main feed: Slide-type stitch -length adjusting method	
method	Differential feed: Lever adjusting method	Without the differential feed capability
Installation method	To be installed on the table by means of an auxiliary drive assembly MT03	



MS-3580S



MS-3580 is perfectly suited to sewing a variety of different seams in Jeans and other heavy weight materials.

### **MP-200N**

#### Pinpoint Saddle Stitching Machine

The machine is able to perform sewing with a reduced tension applied to the thread, thereby widening its application range. With its upgraded responsiveness to changes in materials and processes, the machine always produces beautiful and soft pinpoint stitches.

Model n	ame	MP-200NS
Max. sewi	ing speed	2.000 sti/min (stitch length 6 mm or less)
	Needle	SCHMETZ 29C150 (Nm90) Nm80~Nm140
Needle	Hook-needle	SCHMETZ 29C151 (Nm100) Nm80~Nm140
	Recommended yarn count	#60~#30, B33~B46, Nm=120/3~60/3

Model n	ame	MP-200NL
Max. sew	ing speed	1.500 sti/min (stitch length 6~8 mm)
	Needle	ORGAN CP×1J (#22U) #18U~#22U
Needle	Hook-needle	ORGAN CP×12J (#23) #19~#23
recuie	Recommended yarn count	#30~#8, B46~B92, Nm=60/3~30/3



MP-200NL

## **ML-111U**

### Single-thread, Chainstitch Basting Machine

Chainstitch is continuously formed with a single thread and by a blind looper which eliminates the need for a bobbin thread refilling. In addition, the basted seam can be easily undone.

Model name	ML-111U
Max. sewing speed	1.800 sti/min
Max. stitch length	10 mm
Presser foot	By knee: 12 mm
Needle	TV×7 (#14) #11~#14



ML-111U

## **Chainstich Devices**

Item Name	Description	Item Number
AT27	Chain-off cutter MS-1190 MS-1261	GAT27000CA0
AT27	Chain-off cutter MS-1190V-045 MS-1261V-045	GAT27000DA0
AT27	Chain-off cutter MS-1190V-046 MS-1261V-046	GAT27000EA0
CL3	Needle Cooler MS-1190 MS-1261	GCL030000A0
CL3	Needle Cooler MS-1190 MS-1261 with auxiliary blower	GCL03000AA0
Silicon Unit	Silicon Thread Unit MS-1190	12945168
Silicon Unit	Silicon Thread Unit MS-1261	12976254
AK81	Pneumatic Footlifter Pedal Activate	GAK810000A0
AK81	Pneumatic Footlifter Knee-Sw Activate	GAK81000AA0







**BUTTON SEWING MACHINES** 

### **LK-1903BNB**

### **LK-1903BNS**

(shorter thread remaining functions)

(standard type)

### **LK-1903BNNS/BR35**

(with button feeder)

Computer-controlled, High-speed, Lockstitch, Button Sewing System

Users who are conscious about the finished quality of products manually nip, with scissors, the thread remaining on the material after thread trimming at the end of sewing. Now, the button sewing machine with the bird's nest preventing/shorter thread remaining functions saves such users the trouble of nipping the thread, thereby preventing the sewing product from being damaged by manual thread-nipping with scissors.

Data on sewing machine adjustments made according to the product to be sewn can be transferred to a commercially-available Android tablet in contactless mode. This enables quick check for uniform settings as well as confirmation of conditions of sewing machines in a sewing line, thereby facilitating setup changes. The operation panel is also provided as standard with a USB port. Data management and software update can be carried out with ease using a USB thumb drive.



LK-1903BN



Model name	LK-1903BNB	LK-1903BN	LK-1903,BN/BR35	
Max. sewing speed	2.700 sti/min			
Button size			Size: Ø9~Ø20 mm For small button: Ø10~Ø 15mm For medium-sized button: Ø12~Ø18 mm (Those that are smaller than Ø10 mm or larger than Ø18 mm must be specially ordered) Thickness: 1.8~3-5 rnm	
Stitch length	0.1-10 mm (0.1 mm step)			
Needle bar stroke		45.7 mm		
Lift of the work clamp foot	Max. 10 mm	Max. 13 mm	Max. 11 mm	
Auto-lifter	F	Provided as standard (stepping motor type	a)	
Needle thread tension	Active tension (electronic thread tension control systemi)			
Needle (at the time of delivery)	DPx17 (#11) DPx17 (#14)			
Hook	Standard shuttle hook			

The sewing machine eliminates so-called "bird's nests" (thread tangling in on the wrong side of the material at the beginning of sewing).

The thread is retained at the beginning of sewing and any excess thread is trimmed during sewing. As a result, the length of thread sewn in the seam is shortened, thereby achieving high-quality sewing performance while preventing thread from tangling in on the wrong side "of the material."

Length of thread remaining on the material at the end of sewing has been reduced to 2 mm or less\*.

The newly-developed shorter-thread remaining mechanism trims the thread shorter after the regular thread trimming operation. Additionally, thread waste produced by thread trimming is withdrawn by suction. Thanks to this mechanism, the trouble of manual thread nipping is avoided.

Starting of sewing

Conventional lockstitch, button sewing machine



Bird's nest preventing



Conventional lockstitch, button sewing machine



End of sewing

Shorter thread remaining functions



### LK-1903S

Computer-controlled, High-speed, Lockstitch, Simple Button Sewing Machine


The LK-1903S is Juki's new simple lockstitch button sewing machine. This model is in Juki Simple Series machine line with limited features but excellent sewing quality.

Model name	LK-1903S-SS
Application	Standard
Lubrication	Semi-dry head (Hook: minute-quantity lubrication)
Max. sewing speed	2.700 sti/min
Button size	Type: Round-shaped, flat button (2-holed, 4-holed) Size: ø8~ø32 mm 301: ø8~ø20 mm 302: ø10~ø20 mm OPTION: ø15~ø32 mm
Stitch lenght	0.1~10 mm (0.1 mm step)
Needle bar stroke	45.7 mm



LK-1903S





### MB-1800A/BR10

### **MB-1800B**

(with button feeder)

(with wiper unit)


Computer-controlled, Dry-head, High-speed, Single-thread, Chainstitch Button Sewing Machine

The machine is able to independently sew various stitching shapes such as U-shaped stitching, X-shaped stitching and Z-shaped stitching. The machine has 55 different stitching patterns as standard. In addition to the sewing shapes, the buttonhole intervals and number of stitches can also be changed on the operation panel.

Model name	MB-1800A/ BR10	MB-1800B	MB-1800S	
Max. sewing speed	1.800 sti/min			
Amount of feed	Crosswise feed 0~4.0 mm, Lengthwise feed 0~4.0 mm  Crosswise feed 0~10 mm, Lengthwise feed 0~6.5 mm			
Applicable	Type: Round-shaped flat buttons			
buttons	Size: Ø10~Ø18 mm Size: Ø10~Ø28 mm			
	□,_,	$\times$ , $\times$ , $\mathbb{Z}$ , $\mathbb{\Pi}$ , $\mathbb{T}$	-  ,,	
Stitching shape			$\triangle_{A} \nabla_{A} A \otimes_{A} $	
Button feed mode	Automatic feed mode, non-feed mode, and small-lot sewing mode	-		
Needle	TQ×7 (#16) #14~#20			



MB-1800A/BR10



### **MB-1377**

### **MB-1373**

# (quick stitch shape changing mechanism)


Single-thread, Chainstitch, Button Sewing Machine (thread-fray-prevention ON/OFF changeover mechanism)


The machine is provided as standard with a "thread-fray-prevention ON/OFF changeover mechanism" to help produce beautiful seams with added durability. Stitch shape can quickly be changed over between and button-hole configurations. (only for MB-1377)

Model name	MB-1377	MB-1373	
Max. sewing speed	1.500 sti/min		
Number of stitches	8, 16, and 32 stitches		
Feed length (crosswise feed)	2.5~6.5 mm		
Feed length (lengthwise feed)	0~4.5 mm	0~6.5 mm	
Stitching shape	⊐, ×, −	⊐, —	
Applicable button	Shank button, Wrapped-around button, Snap Label, Metal button, Stay button (exclusive attachments have to be used)		
Button size	Ø10~Ø28 mm		
Thickness of button	1.8~3.5 mm (options max. 5 mm)		
Needle	TQ×1 (#16) #14~20		



MB-1377





### **LBH-1790AN**

### **LBH-1790ANB**

(standard type)

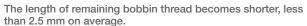
(shorter remaining thread functions)

Computer-controlled, High-speed, Buttonholing Sewing System

The LBH-1790AN Series follows the world's highest sewing speed and dry-head mechanism of its predecessor model. In addition, this machine comes with the latest model operation panel which is installed with a USB port. Furthermore, all drive mechanisms have been digitalized to manage each sewing pattern individually. The maximum sewing speed is 4.200 sti/min., and the jump speed is 200 mm/s. The cycle time has been further reduced for continuous sewing.

Management of sewing performance and sewing machine by the utilization of IoT (Internet of Things)

Data on sewing machine adjustments made according to the product to be sewn can be transferred to a commercially-available Android tablet in contactless mode. This enables quick check for uniform settings as well as confirmation of conditions of sewing machines in a sewing line, thereby facilitating setup changes. The operation panel is also provided as standard with a USB port. Data management and software update can be carried out with ease using a USB thumb drive.



The newly-developed shorter-thread remaining mechanism trims the thread short and eliminates the trouble of manual thread nipping.







Shorter-thread remaining functions



LBH-1790A



Model name	LBH-1790ANB	LBH-1790AN	LBH-1790A + Part 40067165	LBH-1796AN
Sewing speed	Max. 4.200 sti/min, Normal 3.600 sti/min When the non-lubricated hook (optional) is used: 3.300 sti/min			
Needle bar stroke		34	4.6 mm	
Size of cloth cutting knife	6.4~22.2 mm (1/4"~7/8")	6.4~31.8	mm (1/4"~1-1/4")	6.4~25.4 mm
Bartacking width	Max. 4.0 mm	Max. 5.0 mm (with special-specification part: Max. 10 mm*)		Max. 5.0 mm
Buttonhole length	Max. 25 mm	Max. 41mm (optional: 70 mm, 120 mm)	Lifting Plate Part 120mm	Max. 220 mm
Precision of needle throwing mechanism	0.05 mm			
Needle thread tension	Active tension (electronic thread tension control system)			
Number of stitches	Automatically computed from the size of the buttonhole and stitch pitch			
Needle (at the time of delivery)	DP×5 (#11J) #11J~#14J			
Hook		DP type, full-rotary hook	Non-lubricated hook (optional)	

### LBH-1790S

Computer-controlled, High-speed, Simple Buttonholing Sewing Machine

The LBH-1790S is the newest Juki button holing machine and latest addition to the Juki Simply Smart Series line up.

This model allows for the unrivaled quality one comes to expect with Juki but containing economical features. With a simple panel interface and powerful built-in motor it is one of the most reliable button holing machines available on the market today.





Powerful Motor


Simple panel

Model name	LBH-1790SS	
Application	Standard	
Lubrication	Semi-dry head (Hook: minute-quantity lubrication)	
Max. sewing speed	4.200 sti/min (at the time of delivery: 3.600 sti/min)	
Size of cloth cutting knife	6.4~31.8 mm (1/4"~1-1/4")	
Buttonhole length	Max. 41 mm	



LBH-1790S





**Basting Stitching** 

### MEB-3200C Series

Computer-controlled, Eyelet Buttonholing Sewing System (Trimmer for Needle and Looper Thread with gimp)

#### **MEB-3200CSS**

### MEB-3200CJS

(for men's and ladies' wear) (For jeans)

#### **MEB-3200CRS**

### **MEB-3200CCS**

(For combined use for vertical and horizontal buttonholes: men's and ladies' wear)

(For cotton pants and work pants)

Color LCD touch panel for intuitive operation

Configured with a large, highly visible color LCD touch panel for instant display of the stitch shape, set values, and menu settings for the sewing functions. Fast, intuitive touch-panel operation reduces the time taken to set the data and eliminates mistakes in sewing and machine operation. Needle and looper thread tensions can be digitally established on the operation panel according to sewing conditions. The machine also ensures the consistent production of high-quality seams.

- Data registration on a pattern-by-pattern basis
- Easy reproduction of the same sewing conditions

Using conventional machines, it's often quite difficult to reproduce the same sewing conditions. This machine does it with ease. With this capability, the MEB-3200C responds immediately to material changes, significantly reducing the time required for setup changes or adjustments. The machine also ensures the consistent production of high-quality seams. With the further improvements achieved, the pressure fluctuations are reduced during sewing to increase the stability of the thread tension. And with the very small differences in thread tension between sewing machines, the same thread tension can be obtained using the same sewing data.



#### MEB3200C

Thanks to the computer control, many different eyelet shapes and straight buttonhole shapes can be selected or established on the operation panel.

The machine is provided as standard with 11 different stitching shape patterns. As many as 88 different patterns can be stored in memory and selected.



Eyelet buttonhole					
Buttonhole without a bartack	Buttonhole with a taper bar	Buttonhole with a straight bartack	Buttonhole with a round bartack		
*	**	**	***		

Eyelet buttonhole					
Buttohole without a bartack	Buttonhole with a straight with a round				
***	*****	***************************************	**** *		

Radial s	
Radial s	

★ Registered in standard patterns (S, R type)
★★ Registered in standard patterns (J, C type)

Model name	MEB-3200CSS	MEB-3200CRS	MEB-3200CJS	MEB-3200CCS
Application	Men's and ladies' wear	Combined use for lateral and longitudinal buttonholing: for men's and ladies' wear	Jeans	Cotton pants and working wear
Thread trimming style	Ldaerht gnir	niamerregno	Shorter emain	ing thread
Stitch system		1-needle, double cha	institch (with gimp)	
Max. sewing speed		400~2,200sti/min (	100sti/min step)	
Sewing length	10~38mm (with thread 10~50mm trimmer) (in case looper thread trimming device is removed)		Work clamp type S 16~24 (26) mm: optional Work clamp type M 24~32 (34)mm: standard Work clamp type L 32~40 (42)mm: optional The figures in () parenthese	Work clamp type S 16~24 (26) mm: standard Work clamp type M 24~32 (34)mm: optional Work clamp type L 32~40 (42)mm: optional es are in case of taper bar
Needle (at the time of delivery)	DO×558 (Nm100) Nm90~Nm110		DO×558 (Nm120) Nm120~Nm130	DO×558 (Nm110) Nm110~Nm120
Taper bar length	0mm, 3~15mm			
Compressed air and air consumption	0.5MPa 6dm³ /min (ANR) [8cycle/min]			
Dimensions	1,060mm (W) × 790mm (D)×1,230mm (H)			
Total weight	179kg			
Powerrequirement and power consumption		Single-/3-pha	se, 550 VA	

### **MEB-3900**

### Computer controlled, Eyelet Buttonholing Machine

Then newly adopted direct-driven main shaft by means of a compact AC servomotor not only achieves enhanced responsiveness, but also achieves both reduced noise and reduced vibration. The MEB-3900 has been digitalized allowing for the easy programing and transfer of sewing perimeters. Specifications that were normally manually adjusted can now be set numerically ensure accurate adjustment and exact reproduction across a machine line. Data can be edited either via the control panel or in the Juki Smart App for Android via NFC.



Eyelet buttonhole					
Buttonhole without a bartack	Buttonhole with a taper bar	Buttonhole with a straight bartack	Buttonhole with a round bartack		

<sup>\*</sup>Registered in standard patterns (J, C type)



MEB-3900







Model name	MEB-3900N		MEB-3900C	
Application	Jeans		Cotton pants and	d working wear
Stitch system	Buttonhole Buttonhole without a bartack with a taper bar  The machine is provided as standard with 10 different stitching share can be stored in me			Buttonhole with a round bartack s many as 89 different patterns
Stitch system	1-needle, double chainstitch (with gimp)			
Sewing speed	400~2.500 sti/min			
Stitch length			hread trimming type) hread trimming type)	

# **LBH-1790 Consumable Kits**

LBH-1790A		Description	Quantity
Kit P/N	40164483	Recommendable parts LBH-1790A	1 set
	26261503	BTW Wheel rubber	1
	26261602	Bobbin spring	1
	10006104	Take-up spring	2
	13729066	Hook assortment	3
	13729769	Bobbin case assortment	1
	40009148	Bobbin	3
	B1552781000A	Work clamp check	1
Construction Part Number	SM7000550TP	Screw M3 L=4.5	1
	13706403	Needle bar bobbin thread guide	1
	40004311	Bt trimmer	1
	40027553	Throat plate (1790S5)	1
	13727102	Stopper	1
	40004346	Picker	1
	SM6050802TP	Screw M5X0.8 L=8	1
	B2702047LOOA	Knife 1/2	1

LBH-1790A (Knit Specification)		Description	Quantity
Kit P/N	40164483	Knit parts LBH-1790A	1 set
	13782065	Hook assortment	1
Construction Part Number	13782107	Hook timing gauge	1
	D1511772KAO	World clamp check holder	1
	D1511772KOO	World clamp check (2K)	1
	SS60621OSP	Screw 3/32-56 L=1.9	2
	40027554	Throat plate (1790K5)	1





**BARTACKING MACHINES** 

### **LK-1900BN**

#### **LK-1900BNB**

(standard type)

(shorter remaining thread functions)

Computer-controlled, High-speed, Bartacking Sewing System

Thanks to the Bird's nest preventing / shorter-thread remaining functions, manual thread-nipping is no longer required.

Management, browsing and editing of data can be carried out on the application software. Data on sewing machine adjustments made according to the product to besewn can be transferred to a commercially-available Android tablet in contactless mode. This enables quick check for uniform settings as well as confirmation of conditions of sewing machines in a sewing line, thereby facilitating setup changes. The operation panel is also provided as standard with a USB port. Data management and software update can be carried out with ease using a USB thumb drive.



LK-1900 BNB



Management of sewing performance and sewing machine by the utilization of IoT (Internet of Things)

Management, browsing and editing of data can be carried out on the application software.

Data on sewing machine adjustments made according to the product to be sewn can be transferred to a commercially-available Android tablet in contactless mode. This enables quick check for uniform settings as well as confirmation of conditions of sewing machines in a sewing line, thereby facilitating setup changes. The operation panel is also provided as standard with a USB port. Data management and software update can be carried out with ease using a USB thumb drive.

Data items of sewing can be numerically managed to ensure "stable quality" and "reduction in time required for setup changes". Quantified sewing data can be externally taken from the sewing machine using an Android tablet or USB thumb drive.



Model name	LK-1900BN-SS	LK-1900BN-HS	LK-1900BN-FS	LK-1900BN-WS	LK-1900BN-BS
Application	Standard	For heavy-weight materials	For foundation	With large hook for heavy-weight materials	Standard
Max. sewing speed		3.200 sti/min*		2.700 sti/min*	3.200 sti/min*
Sewing area			30 mm (L) × 40 mm (W)		
Stitch length			0.1~10 mm (0.1 mm step	o)	
Needle bar stroke	41.2 mm				
Lift of the work clamp foot	Standard 11mm (by using the reverse-rotation needle-up function)  Standard 14 mm (17 mm when the reverse-rotation needle-up function)  Standard 11mm (by using the reverse-rotation needle-up function)  function 14mm)		(by using the reverse-rotation needle-u		
Auto-lifter	Provided as standard (stepping motor type)				
Needle thread tension	Active tension (electronic thread tension control system)				
Needle (at the time of delivery)	DP×5 (#14)		DP×17 (#21)	DP×17 (#14)	
Hook		Standard shuttle hook		Large shuttle hook	Standard shuttle hook

### **LK-1900S**

Computer-controlled, High-speed Simple Bartacking Machine

The LK-1900S is Juki's new simple bartack sewing machine. This model is in Juki Simple Series machine line with limited features but excellent sewing quality.



Model name	LK-1900S-SS	LK-1900S-HS
Application	Standard	For heavy-weight materials
Lubrication	Semi-dry head (Hook: minute-quantity lubricat	
Max. sewing speed	3.200 sti/min (at the time of delivery: 2.700 sti/min)	
Sewing area 30 mm (L) x		L) x 40 mm (W)
Stitch length	0.1~10 mm (0.1 mm sted)	



LK-1900S







#### (with intermediate preser)

Computer controlled, High-speed Shape-tracking Machine

The machine is fully equipped with state-of-the-art features such as a higher presser foot lift, a double-capacity shuttle hook and a direct control machine head that ensures quick response and accurate stop position.

Model name	LK-1920S	LK-1920H
Application	Standard	Heavy-weight
Sewing area	60 mm (L) x 1	00 mm (W)
Max. sewing speed	2.500 st	i/min
Stitch length	LK-1910,20: 0.	.1-12.7 mm
Number of data that can be input	LK-1910,20: 64 patterns LK-1930: 691 patterns	
Needle	DPx5 (#14), D	Px17 (#18)



LK-1920

# **Bartacking Machine Devices**

Item	Description	Spare part number
FU02S	360 device for LK-1920 and LK-1930 S-type	83007369
FU02L	360 device for LK-1920 and LK-1930 A-type	83007351
Third Tension	Third Thread Tension LK-1910, LK-1920, LK-1930, LK-1941, LK-1942	B50192220B0
Needle Cooler	Needle Cooler device LK-1910, LK-1920, LK-1930, LK-1941, LK-1942	14225056
Simple Work Clamp	Simple work clamp kit	40057279
Tension Release	Tension Release LK-1910, LK-1920, LK-1930, LK-1941, LK-1942	14224760
1-Pedal PK57	PK57 1-Pedal	GPK57001B0
1-Pedal PK57 Conn.	PK57 Wiring Unit	M90135900A0
2-Pedal Unit	2-Pedal Unit	M85205800A0
2-Pedal Unit Conn.	2-Pedal Unit Wiring Unit	M90125900A0
PGM7	Handheld programmer LK-1941, LK-1942	PGM7
Third Tension	Third Thread Tension LK-1910, LK-1920, LK-1930, LK-1941, LK-1942	B50192220B0
Needle Cooler	Needle Cooler device LK-1910, LK-1920, LK-1930, LK-1941, LK-1942	14225056
Tension Release	Tension Release LK-1910, LK-1920, LK-1930, LK-1941, LK-1942	14224760
Thread Burner	Thread Burner LK-1942	14447056
Reverse Wiper	Reverse Wiper LK-1941, LK-1942	14446009
Reverse Wiper Base	Reverse Wiper Base LK-1941, LK-1942	14445902
Silion Tank	Silicon Oil Tank LK-1941, LK-1942	B92118500A0
3-Pedal PK47	3-Pedal Unit for AMS	GPK470010AB
3-Pedal PK47 Conn.	PK47 Wiring Unit for LK-1941, LK-1942	M90255800A0



# **Bartacking Machines Consumable Kits**

LK-1900B		Description	Qty
Kit P/N	40164796	Recommendable_ parts_lk1900b(s)	1 set
	26261503	Blw wheel rubber	1
	40010574	Thread guide	1
	B18289800BB	Bobbin case asm. (Racing preve)	1
	13812102	Bobbin	3
Construction	40110846	Shuttle	1
Part Numbers	22921605	Thread take-up spring	2
	SS1060210TP	Screw 3/32-56 I=2.2	1
	B2426280000	Needle hole guide	1
	B2424280000	Fixing knife	2
	B24212800AO	Moving knife asm.	1

LK-1900B (Kı	nit Specification)	Description	Qty
Kit P/N	40164797	Recommendable_ parts_lk1900b(h)	1 set
	26261503	Btw wheel rubber	1
	D1405L7AMOO	Needle bar thread guide	1
	B18289800BB	Bobbin case asm. (Racing preve)	1
	13812102	Bobbin	3
Construction Part Numbers	40112995	Shuttle	1
Part Numbers	22921605	Thread take-up spring	2
	SS106021OTP	Screw 3/32-56 I=2.2	2
	14109607	Needle hole guide	1
	B2424280000	Fixing knife	2
	B24212800AO	Moving knife asm.	1



### AMS-221F-2516

AMS-221F-3020

(X: 250 mm × Y: 160 mm)

(X: 300 mm × Y: 200 mm)

Computer-controlled Cycle Machine with Input Function







AMS-221F has achieved increased productivity with its maximum sewing speed of 2,800 sti/min and beautifully finished seams with its new feed control system. The active tension can be changed over with the memory switch between the low-tension side output and the high-tension side output to enable fine adjustment of the thread tension in the actual area of use.

# Management, browsing and editing of data can be carried out on the application software

A "Two-way" contactless communication for parameter adjustment data can be conducted with the sewing machine by a commercial Android terminal. This feature allows sewing machines in a sewing line to be uniformly set and status checked quickly, thereby contributing to stabilization in product quality. Control panel is standardized with USB ports, promising simplicity in data management and system updates.



Model name	AMS-221F-HL2516	AMS-221F-H3020	AMS-221F-G3020
Application	Medium-to heavy-weight	Medium-to heavy-weight	Heavy-to Extra heavy-weight
Max. sewing speed	2.800 sti/min		
Sewing area	0.1~12.7 mm (0.05 mm step)		
Storage of pattern data in the memory	Main-body memory: Max 50,000,000 stitches, 999 patterns (max 50,000 stitches / pattern) External media: Max 50,000,000 stitches, 999 patterns (max 50,000 stitches / pattern)		
Needle	DP×17 (#18)	DP×17 (#18)	DP×17 (#23)

### AMS-210EN/AMS-221EN Series

Computer-controlled Cycle Machine with Input Function

The sewing machine achieves the highest sewing speed, 2.800 sti/min, in the industrial sewing machine industry. As a result, cycle time is dramatically reduced. The feed accuracy is substantially improved due to the adoption of the encoder control system. The new AMS Series models substantially decrease power consumption when compared with the conventional ones. They have been designed to achieve ecofriendliness.



AMS-210EN-1510

### AMS-210EN-1306

(X: 130 mm × Y: 60 mm)

### AMS-210EN-1510

(X: 150 mm × Y: 100 mm)

### AMS-210EN-2210

(X: 220 mm × Y: 100 mm)

### **AMS-221EN-2516**

(X: 250 mm × Y: 160 mm)

### AMS-221EN-3020

(X: 300 mm × Y: 200 mm)



AMS-221EN-2516

Model name	AMS-210EN-HL	AMS221EN-HS
Application	Medium- to heavy-weight	Medium- to heavy-weight
Max. sewing speed	2.800 sti/min*	
Stitch length	0.1~12.7 mm (0.05 mm step)	
Storage of pattern data in the memory	Main-body memory: Max. 500.000 stitches, 999 patterns (max. 50.000 stitches / pattern) External media: Max. 50.000.000 stitches, 999 patterns (max. 50.000 stitches / pattern)	
Needle	DP×17 (#18)	DP×17 (#18)

<sup>\*</sup>Stitch length is 4 mm or less for the AMS-210EN and 3.5 mm or less for the AMS-221EN.


### AMS-221EN-HS3020/7200

Computer-controlled Cycle Machine with Input Function (for sewing pockets on jeans)

This model is designed for sewing pockets on jeans and is based on the AMS-221EN Series. AMS-221EN-HS3020/7200/SS46 (SS46 stacker is optionally available). The machine achieves excellent seam quality by the use of the "active tension" and the "intermediate presser height adjusting function". The retractable pocket clamp plate is adopted. This feature can be used for the inner stitches of double-line sewing. In addition, since the travel stroke of the pocket clamp plate is adjustable according to the pocket size, pockets can be sewn beautifully with no sewing trouble regardless of the pocket size.

\* The size of the clamp will effect the minimum pocket size that can be sewn.

Model name	AMS-221EN-HS3020/7200
Application	Heavy-weight
Feeding frame type	
Max. sewing speed	2.000 sti/min
Sewing area	X: 246 mm × Y: 200 mm
Stitch lenght	0.1~12.7 mm (0.05mm step)
Needle thread tension	Active tension (electronic thread tension control mechanism)
Needle	DPx17(#19)
Hook	Double-capacity shuttle hook



AMS-221EN-HS3020/7200

#### AMS-224EN-4530

(X: 450 mm × Y: 300 mm)

### AMS-224EN-6030

 $(X: 600 \text{ mm} \times Y: 300 \text{ mm})$ 

Computer-controlled Cycle Machine with Input Function

The machine achieves the highest sewing speed of 2.500 sti/min among those with a similar sewing area. With its higher productivity, the machine performs various kinds of stitching, making the most out of its wider sewing area in various sewing applications such as attaching handles to bags and pouches, attaching belts, sewing many small parts at a time, attaching parts to shoes and sports shoes (one pair of shoes) and sewing air bags.

Model name	AMS-224EN-HS	AMS-224EN-GB
Application	Medium- to heavy-weight	Extra heavy-weight
Max. sewing speed	2.500 sti/min (stitch length 3 mm or less)	
Settable stitch length	0.1~12.7 mm (0.05 mm step)	
Storage of pattern data in the memory	Main-body memory: Max. 500.000 stitches, 999 patterns (max. 50.000 stitches/pattern)  External media:	
	Max. 50.000.000 stitches, 999 patterns (max. 50.000 stitches/pattern)	
Needle	DP×17 (#18)	DP×17 (#23)



AMS-224EN-6030



Please scan here to see a video

## AMS-221EN-SS3020/72005200

### Polo Placket Device for Single Type

Computer-controlled Cycle Machine with Input Function (Polo shirts Placket Device). The device is able to place a placket on garment body while the machine is still engaged in the sewing of the current placket. This means higher productivity can be achieved with one machine. The machine can sew V-shape stitch, and Dimple-shaped depression automatically creating less work then when it is done manually.

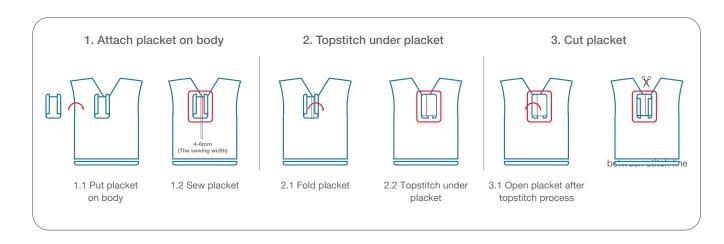
Model name	AMS-221ENSS3020/Polo-shirts Placket Device
Sewing area (hidden placket for men)	X: 4~6 mm × Y: 200 mm
Placket cloth size	90~130 mm (W) × 200 mm (L)
Max. sewing speed	2.500 sti/min*
Application	Medium-weight
Needle (Recommendation)	DP×17(#9~#11)



AMS-221ENSS3020/Polo-shirts Placket Device

### **Alternative models**

Model Name	AMS221ENHS3020/X90025	AMS-221ENHS3020/PP110	
Part number	Complete	72005200	
Placket type	Single Placket Top Stitch		
Cycle type	19 sec	21 sec	
Model Name	AMS-221ENHS3020/PP120		
Part number	40178676		
Placket type	Double Placket Dual Top Stitch		
Cycle type	31 sec		



# PS-800-12080

PS-800-8045

Sewing area 1,200 mm (X) x 800 mm (Y) Sewing area 800 mm (X) x 450 mm (Y)

Computer Controlled Cycle Pattern Seamer with optional material cutter

The PS-800 is Juki's newest computer controlled pattern seamer and now in 2 new sewing area sizes. The machine has dry head technology but also allow for a max sewing speed of 3000 sti./min. This pattern seamer has the ability to add an optional material cutter. This optional cutter can be a straight knife, rotary knife or laser cutter depending on the requirements of your production and the material to be used.

An RFID reader is provided as standard, ensuing the correct clamp is used avoiding operator loading errors.

The cloth trimmer comes in two different knives and a laser.

- Rotary knife -This knife is suited to the sewing products designed to have straight portions and curve portions.
- Direct driven knife -This knife is suited to the sewing products designed to have straight portions.
- Laser cutter This laser is suited to heavy-weight hard materials and soft materials such as knit.

Model name	PS-800HS12080	PS-800HB8045	
Sewing area	1,200 mm x 800 mm 800 mm x 450 mm		
Feeding type	Double Guide-rail drive Double stepping motor Belt Drive		
Max. sewing speed	3,000 sti/min		
Stitch length	0.5 - 12.7 mm		
Hook	Full-rotary double-capacity hook		



PS-800

	Part number	Description
	FU07 (40092951)	360 device for AMS-EN
	Needle Cooler (40092717)	Needle Cooler device for AMS-EN
	Needle Cooler (40035962)	Needle Cooler device for AMS-EN to use with swing wiper
	Air Kit (40089848)	Pneumatic Connection Kit for AMS-EN#S type with FU07
	Swing Wiper (40035867)	Thread wiper side-swing type
	Cable (B4150210DA0)	Relay cable asm., for swing wiper AMS-210EN
	Cable (40036668)	Relay cable asm., for swing wiper AMS-221EN
	Cable (40080837)	Relay cable asm., for swing wiper AMS-224EN
	Quick Changer (40089692)	Quick changer clamp for AMS-210EN#S type
		Quick changer clamp for AMS-210EN#L type
	Quick Changer (40089695)	
	Quick Changer (40052330)	Quick changer clamp for AMS-221EN-HL2516
	Cassette Clamp (B2953210DA0)	Cassette Clamp for AMS-210EN-1306
	Cassette Clamp Base (B2594210DA0)	Cassette Clamp Base for AMS-210EN-1306
	Cassette Clamp (B25822210A0)	Cassette Clamp for AMS-221EN-2516
	Cassette Clamp Base (40052328)	Cassette Clamp Base for AMS-221EN-2516
	Cassette Clamp (40053777)	Cassette Clamp for AMS-221EN-3020
	Cassette Clamp Base (40053782)	Cassette Clamp Base for AMS-221EN-3020
	Cassette Clamp (40072202)	Cassette Clamp for AMS-224EN-4530
hine	Cassette Clamp Base (40072197)	Cassette Clamp Base for AMS-224EN-4530
Macl	Cassette Clamp (40072204)	Cassette Clamp for AMS-224EN-6030
/cle	Cassette Clamp Base (40072215)	Cassette Clamp Base for AMS-224EN-6030
Ď.	Blank Bottom Plate (40072149)	Metal Feed Plate Blank for AMS-224EN-4530
Computer-controlled Cycle Machine	Blank Bottom Plate (40072150)	Metal Feed Plate Blank for AMS-224EN-6030
-001	Label Setter (40102007)	Label setting device for AMS-210EN-HL1306
outer	Two Stroke (40042352)	Two Stroke Kit for AMS-210EN#L type
Somp	Third Tension (40072310)	Third Thread Tension for AMS-EN
O	Milling Unit (MU11X70358)	Milling Unit for AMS-224EN
	Barcode Reader (40089238)	Barcode Reader for AMS-EN
	Pocket Setter (40065540)	Pocket setting device for AMS-210EN-3020
	3-Pedal PK47 (GPK470010AB)	3-Pedal Unit for AMS
	3-Pedal PK47 Conn. (40033875)	PK47 Wiring Unit for AMS
	PM3 (40101930)	PM3 Embroidery Software
	Movable inverter clamp (72002808)	Movable Inverter Clamp for AMS-210EN-1306
	Movable inverter clamp (72002809)	Movable Inverter Clamp for AMS-210EN-1510
	Label presser foot (72003196)	Label Presser Foot for AMS
	Clamp S Type (40134010)	Auto Eject One-Touch type Clamp for AMS
	Cassette base (40137793)	Cassette Base for AMS-224EN-4530
	Cassette base (40137794)	Cassette Base for AMS-224EN-6030
	Cassette base (40151575)	Cassette Base for AMS-221EN-3020
	Polo Placket Unit (72005200)	Polo Placket Device for Single Type for Men's
	Polo Placket Unit (40178676)	Polo Placket Device for Double Topstitch Type
	Polo Placket Unit (72005638)	Polo Placket Device for Double Runstitch Type
	Conversion Kits for AMS221ENHS3020SZ/7200NSD	Pocket Setter Clamp Set
	JEUX0021	Jeans Pocket Creaser, Electronic Heater
	JEUX0021-JIG	Jig Set for JEUX-0021



**AUTOMATIC MACHINES** 

# **APW-895NS**

# APW-895NL

(for straight pockets with flaps) (for straight pockets with flaps)

#### **APW-896N**

#### (for slanted pockets)


#### Lockstitch, Automatic Welting Machine

The machine supports the sewing of straight pockets (with flaps) on suits, jackets and pants. Double-/single-welt sewing can be changed over by the simple touch of a key on the operation panel. \*The "direct-drive motor", which transfers the motor power to the machine with no energy loss, not only offers economical benefits due to the power reduction, but also reduces the machine's vibration and operating noise, thereby helping reduce operator fatigue.

- \*The machine head is provided with a semi-dry head to eliminate staining with oil from the frame (the needle bar part).
- The support of long and wide welts is enriched, the machine can sew large-sized pockets such as pockets on coats.

#### (APW-896)

In addition to the APW-895NS's functions, the APW-896NL supports the sewing of slanted pockets (for sewing slanted flaps). The world's first computer-controlled sidewise cutting position of the corner knives enables easy adjustments of the knives simply by operating the panel.



APW-896N







Please scan here to see a video

Ability	to	sew	slanted
pock	et	s and	flaps

Model name	APW-895N	APW-896N	
Flap type	Rectangular flap	Rectangular / Slanted flap	
Sewing speed	Max. 3.000 sti/min (1.000-3.000 sti/min)		
Kind of welts	Parallel double welt, parallel single welt (with/without flaps)  Parallel double welt, parallel single welt, slanted do welt, slanted single welt, trapezoidal sewing (with/without flaps)		
Stitch length	Standard 2.5 m	m (2.0-3.4 mm)	
Corner-knife cutting adjusting method	Mechanical adjustment	Electronic adjustment	
Needle	ORGAN DP×17 Standard #16 (#14-#18), SCHMETZ 190R Standard #100 (#100-#110)		
Number of cycle sewing patterns	20 patterns		
Number of alternate sewing patterns	20 patterns		
Cloth feeding system	Driven by a stepping motor		
Power consumption	350VA		
Compressed air / Air consumption	0.5 MPa, 40 dm³/min (ANR)		
Weight	238,5 Kg 259,0 Kg		
Dimensions	1.095 mm(W) x1.500 mm(D) x 1.200 mm(H) (Width 1580 mm = Stacker included) (Height 1800 mm = Thread stand included)		

Model name	With / Without (corner knife and center knife)	Sewing lenght (welt lenght)	Needle gauge (mm)
	Without	Min. 18 mm – Max. 220 mm (settable in increments of 0.1 mm)	
APW-895NS	With	Min. 35 mm When a solenoid valve is used: Min. 21 mm *For a needle gauge width of 14 mm or more, the minimum sewing lenght is 50 mm.	8, 10, 12, 14, 16, 18, 20
ADW COENII	Without	Min. 18 mm - Max. 300 mm (settable in increments of 0.1 mm)	00 04 06 00 00 00
APW-895NL	With	Min. 50 mm - Max. 250 mm (settable in increments of 0.1 mm)	22, 24, 26, 28, 30, 32
	Without	Min. 18 mm - Max. 220 mm (settable in increments of 0.1 mm)	
APW-896N	With	Needle gauge 12 mm or less: Min. 21 mm – Max. 220 mm Needle gauge 14 mm or more: Min. 50 mm – Max. 220 mm	8, 10, 12, 14, 16, 18, 20

#### **AP-876**

#### (full-automatic)

#### Jeans Pocket Setter

The machine automatizes a series of pocket setting processes such as the folding of a pocket, placement of the pocket on a garment body, sewing, bar tacking and stacking, thereby increasing productivity and achieving production without requiring the operator to have any special skill. This promises consistent finished quality.

# **AP-874**

#### (semi-automatic)

This sewing machine is a semi-automatic type pocket setter. The sewing machine has been specifically designed for sewing pockets which have been preliminarily folded in the preceding process on a predetermined location of the garment body without folding the pocket cloths.

Model name	AP-876	AP-874
Application	Full-automatic Semi-automatic	
Machine head	High-speed, 1-needle, lockstitch, zigzag stitching machine (exclusive machine head)	
Max. sewing speed	4.000 sti/min	
Sewing area	250 mm × 250 mm	
Stitch length	0.1-6 mm	
Opreration panel	IP-420 (large-sized colour liquid crystal touch panel)	
Storage of pattern data in the memory	Max. 999 pattern	





The folded pocket clothe can be made with the JEUX0021 creasing machine. These two machines work in perfect combination; for more information see 'other' section in this catalogue.

#### AB-1351

#### Automatic 1-needle Belt-Loop Attaching Machine

AB-1351 is belt-loop attaching machine with the ability to solely sew 12 different belt-loop sewing patterns! This machine not only reduces the time required for the belt-loop attaching process, but also achieves labor-saving, such as the elimination of the previous process (belt-loop cutting). Productivity can be dramatically increased when one operator attends to two AB-1351 units.

Available also new model: AB-1360/CR-10A Automatic 1-needle shoelace loop attaching machine provided with a preset loader. It's an automatic sewing machine which is ideally suited for sewing shoelace loops of sports shoes.

Model name	AB-1351
Machine head	LK-1961/ABH (Exclusive machine head based on the LK-1900A, Semi-dry-head)
Max. sewing speed	2.500 sti/min
Stored bartacking patterns (Stitches)	Linear bartacking (12, 15, 21, 28, 36, 41) / Zigzag bartacking (28, 36, 42, 56, 64)
Bartacking size length- wise	0~3.2 mm (0"~1/8") (adjustable in increments of 0.1 mm)
Bartacking size cross- wise	6~23 mm (15/16"~57/64") (adjustable in increments of 0.1 mm)
Belt-loop width	8~20 mm (5/16"~25/32")



AB-1351

# **MOL-254**

#### Automatic 2-needle Belt-loop Attaching Machine

The machine time is 1.2 seconds per belt-loop, which ensures increased productivity. The feed mechanism incorporates a computer controlled X-Y method to allow the operator to change the number of stitches and sewing sizes.

Model name	MOL-254
Max. sewing speed	2.500 sti/min
Number of stitches	28, 36, 42 (selectable on the operating panel)
Needle gauge	40~70 mm (1-37/64~2-3/4")
Bartacking length	7~22 mm (9/32~55/64") (adjustable in increments of 0.1 mm)
Bartacking width	1~3.2 mm (3/64~1/8") (adjustable in increments of 0.1 mm)
Belt-loop width	9~20 mm (23/64~25/32")
Finished length of belt-loop	48~78 mm (1-57/64~3-5/64")
Needle	DP×17 (#21) #19~#21



MOL-254

# **AMB-289**

Computer-controlled, High-speed, Single-thread Chainstitch, Button-neck-wrapping Machine

The machine demonstrates the highest productivity among button neck-wrapping machines intended for men's and ladies' outer wear. A single machine unit permits the quick changeover of types of buttons to be sewn, i.e., flat buttons, shank button, marble buttons and stay buttons with a one-touch utility lever.

Model name	AMB-289
Max. sewing speed	1.800 sti/min (neck-wrapping), 1.200 sti/min (button sewing)
Button size	Sewing button without neck-wrapping: Ø8~Ø38 mm Sewing button with neck-wrapping: Ø8~Ø32 mm Counter button: Ø8~Ø25 mm
Setting data	Distance between buttonholes: 1.5~6 mm (0.1 mm step) Height of neck-wrap: 0, 1.5~10 mm
Number of data that can be input	Max. 99 patterns
Needle	SM×332EXTLG-NY (#14) #12"'#18



AMB-289

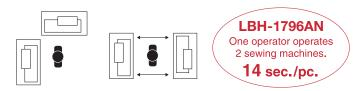
# LBH-1796AN/40253979

#### Economy type button hole indexer workstation

The LBH-1796AN is a subclass model of the LBH-1790A Series. This product is provided with a 220 mm work clamp foot. It follows the world's highest sewing speed, deeply recessed shape of the machine head and dry-head mechanism of the existing LBH-1790AN. In addition, the LBH-1796AN can also be used as a simplified indexer to sew three buttonholes in a row.

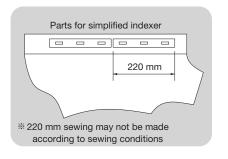


LBH-1796AN



When the optionally available indexer mechanism is installed on the LBH-1796AN, the operator can attend two units of this model at one time or possibly use the LK-1903B button sewing machine together with the LBH-1796AN, thereby not only further increasing productivity, but also ensuring consistent product quality due to the production capability without requiring the operator to have any special skills.

Model name	LBH-1796AN
Max. sewing speed	Max. 4.200 sti/min, Normal 3.600 sti/min When the non-lubricated hook (optional) is used: 3.300 sti/min
Size of cloth cutting knife	6.4~25.4 mm
Bartacking width	Max. 5.0 mm
Buttonhole length	Max. 220 mm
Lift of the work clamp	Parallel lifting 6 mm
Number of standard patterns	31 patterns
Number of patterns that can be input	Max. 99 patterns
Needle	DP×5 (#11J) #11J~#14J



No.	Description	Part No.
1	Auxiliary carrier clamp asm	40153979
2	Laser marking lamp and LED marking lamp set.	40153980
3	Both sets together	40153978

Model name	Sewing method	Number of units to which the operator attends	Required time per shirt	Productivity
LBH-1796A	3 buttonholes	1	28 sec.	857 pcs./8 hours
	x Twice	2	14 sec.	1,714 pcs./8 hours

# AC-172-1790AN

#### High-speed, Computer-controlled Buttonholing Indexer

LBH-1790, high-speed, computer-controlled lockstitch buttonholing machine has been combined with a high-performance and highly accurate indexer.

• "Applicability to vertical stripe patterns has been improved."

The newly-developed sub-clamp mechanism prevents slippage of the material to enable accurate and consistent buttonholing.

• "Increased productivity achieved by the preset mechanism"

Model name	AC-172-1790AN
Machine head	LBH-1790 (exclusive machine head for AC)
Max. sewing speed	4.200 sti/min
Sewing dimension	Standard: Width 4 mm × length 25 mm (max: width 6 mm × length 120 mm by repiacing parts)
Knife size	6.4~19.1 mm (1/4"~3/4" inch)
Feed direction	Right (for men's garments) or left (for ladies' garments)
Number of patterns that can be input	20 patterns
Number of buttonholes	1~20 pcs.
Needle	DP×5 #11J~#14J



AC-172-1790AN

# **ASN-690**

#### **Automatic Serging Machine**

Increased productivity is required in the serging process. JUKI has launched its super-high speed machine developed in pursuit of simple-in-operation and ease-of-use. To fully support the operator so that he/she can carry out serging speedily, the machine comes in two different types; the long-table type and the short-table type which permits easy handling of the material.

Model name	ASN-690
Machine head	MO-6904S (super-high-speed, 1-needle overlock machine)
Application	Serging of skirts, pants, jeans, etc.
Max. sewing speed	8.000 sti/min
Stitch length	0.8~4 mm
Overedging width	4.0, 4.8, 5.6 mm
Differential feed ratio	For gathering 1:2 (max. 1:4), For stretching 1:0,7 (max. 1:0,6)
Needle	DC×27 (#11) #9~#14



ASN-690L

# **AE-200AN**

#### **Edge Control Seamer**

The AE-200A edge control seamer is now launched. The machine is configured with JUKl's unique sensor and manipulator-control mechanisms allowing inexperienced operators to join materials with different curves with great finesses matching the finished seam quality of highly skilled operators. Sewing specifications can be quickly and accurately adjusted via touch panel to meet the requirement of various design changes and which helps operators join materials nimbly and skillfully while enhancing productivity even in sewing processes for custom-designed articles in small lots.




AE-200ANLA

Model name	AE-200ALA	AE-200ALD
Machine head	DLU-5498N-7 (exclusive machine head for AE-200A)	
Sewing speed	200~3.500 sti/min	
Max. stitch length	4 mm	
Max. top-feed amount	8 mm	
Lift of the presser foot	10 mm	
Needle	DP×1 (#1	1) #9~#18
Sewing condition		ing) 100 mm R or more (number of plies) or one

Machine model	Part number	Description
	SP46N	Clamping-bar Stacker for APW-89#N
	SP47N	Roller Stacker for APW-89#N
	SP48	Grasp stacker for APW-89#
	SA117 (40036270)	Dart Stretcher APW-895/APW-896
	SA118S (40046271)	Shim device APW-895/APW-896
	SA119 (40052298)	Suction device APW-895/APW-896
APW	SA119E (40045784)	Suction device APW-895/APW-896
	SA120 (40052310)	Interlining feeder APW-895/APW-896
	SA121 (40045773)	Marking Lamp for locating flap APW-895/APW-896
	SA126 (40045778)	Bundle clamp APW-895/APW-896
	SA127 (40045779)	Suction motor for SA-119
	SA131 (40045785)	Laser Marking APW-895/APW-896
	KM5 (GMC080530A0)	Cloth Table for ASN-690
4001	PF10 (40082454)	Differencial Feed device for ASN-690
ASN	CL5 (40082457)	Curve Sensor for ASN-690
	PK79 (40082455)	3-Pedal Unit for ASN-690 with PF-10
	Laser Marking (40092733)	Laser Marking for AC-172
AC	Cloth Edge Sensor (40098452)	Cloth Edge Sensor for AC-172
	Support Clamp (40098686)	Support Clamp for AC-172
	AP876JIG-A	Fold gauge + base, press and pattern plate, label insert, complete
	AP876JIG-B	Fold gauge + base, press and pattern plate, complete
	AP876JIG-C	Fold gauge, press and pattern plate, label insert
AP	AP876JIG-D	Fold gauge, press and pattern plate
AF	Barcode Reader (40119168)	Barcode Reader for AP-876
	Laser Marker (40116756)	Laser Marking for AP-876
	Garment Rack (G90118750B0)	Garment Body Rack for AP-876
	Jig Adapter (40122410)	Jig Adapter for AP-876 to use AVP-875 Jigs
AMB289	Laser Marker (40021446)	Laser Marking for AMB-289
	Loop Drawer (40094294)	Loop Drawer Device for AB-1351
AB	Pedal Sw (40090639)	Foot Pedal Activated Presser Control for AB-1351
7.0	Third BT Canceller (40097205)	Third Bartack Cancellation Switch AB-1351
	Laser Marker (40090637)	Laser Marker for AB-1351
	Fullness Device (G57002540A0)	Belt Loop Tension Releaser for MOL-254
	Loop Feeder (G57302540A0)	Belt Loop Feeder for MOL-254
MOL254	Air Gun (G57602540A0)	Air Gun for MOL-254
	Needle Cooler (G57702540A0)	Needle Cooler device for MOL-254
	TB Detector (G57802540A0)	Needle Thread Breakage Detector for MOL-254
	SS52 Clamp Bar Stacker (40088226)	Clamp Bar Stacker AE-200A
	Bobbin Monitor (40088623)	Bobbin Thread Monitor AE-200A
AE	2-Pedal Unit (40084064)	2-Pedal Foot Sw. Unit AE-200A
	Bobbin Winder (40088627)	Independent Bobbin Winding Device
	TB Detector (40088632)	Needle Thread Breakage Detector AE-200A





#### SC-920/M92

The control box is resistant to voltage fluctuations, noise and vibration. The control box is provided with an energy saving mode reducing he power consumption during operation and standby. Considering convenience in setup and resource saving, both the volume and the weight of the control box have been reduced by 30%. High-torque AC servomotor M92 with an output of 450W has been adopted. This model is perfectly suited for apparel production and allows for programmable input through an operational panel (sold separately).



SC920



M92

#### SC-922/M51N

#### Control Box / Servomotor

The new model control box SC-922 has been newly developed. The control box is resistant to voltage fluctuations, noise and vibration. The new model control box is provided with an energy-saving mode for the first time in a control box for sewing machines. Power consumption during standby period is further reduced. Considering convenience in setup and resource saving, both the volume and the weight of the control box has been reduced by 30% or more (as compared with the conventional control box SC-510).

High-torque AC servomotor M51N with an output of 750W has been adopted. The machine has excellent high-speed sewing performance and a strong cloth-penetrating force. The machine therefore demonstrates a broader range of applicability, from general fabric to extra heavy-weight materials.

Model name	SC-922/M51N
Motor output	750 W
Power requirement	Single-phase 100~120V, 200~240V 3-phase 200~240V
Number of input ports	Max. 24 *1 (for optional inputs)
Number of output ports	Max. 32 <sup>-1</sup> (for optional outputs)
Number of basic programs <sup>2</sup>	4
Number of basic programs steps	25 sewing steps (per 1 program)

<sup>&</sup>lt;sup>\*1</sup> It depends on installed machine head.



SC-922/M51N

 $<sup>^{\</sup>rm 2}$  Basic programs are intended to operate external devices such as the stacker or to change the sewing machine operation during sewing.

# **SV-71**

# **SV-72**

#### Servo Motor

This is a highly effective, light weight (4.5 kg) servo motor has a digital display and flexible function control. The SV-72 comes with 2 output ports

Function	SV-71	SV-72
Input Voltages Ranges	220V±10%	
Motor Output Power	450W / 650W	
Output Ports	1 2	
Motor Rated Speed	5000 RPM	
Pulley Size Range	50-100 mm	



SV-71

# **SV-82**

#### Servo Motor

This servo motor is available with both 350W and 650W power options and is perfectly suited for Overlock sewing Machines.

Function	SV-82
Input Power Voltages	Single Phase 220V
Motor Output Power	350W / 650W
Motor Rated Speed	7000 / 3500RPM



SV-82

# SV-520

#### Programmable Servo Motor

This programmable servo motor is available in 350W or 650W and is best suit to Juki's MO Series as well as Juki's MF series (650W).

Function	SV-520	SV-550
Input Power Voltages	Single Phase 220V	
Motor Output Power	350 / 550 / 750W	450W~750W
Motor Rated Speed	35000 / 5000RPM	
Pulley Size Range	65-100 mm	



SV-520

# **Motors and Control Boxes**

	Descriptions	Item Number
	300W-INDUCTION MOTOR	FIR 300W Induction Motor (3Ph)
	370W CLUTCH MOTOR	FIR 370W Clutch Motor
	55OW CLUTCH MOTOR	FIR 550W Clutch Motor (380V 3ph)
Motors	NS412	ISM 400W Clutch Motor: NS-412, (220V 1ph)
	NS432	ISM 400W Clutch Motor: NS-432, (380V 3ph)
	CLUTCH MOTOR 400W, 220V WITH SWITCH	400W Clutch Motor, (220V 1ph)
	INDUCTION MOTOR 300W, 220V WITH SWITCH	300W Induction Motor, (220V 1ph)
Servomotors	M51N	SC921/SC922 servo motor
Servomotors	M92	SC920 servo motor
	SC910NNA	SC910N control box
	SC910NNS	SC910N control box
Control-Boxes	SC920AN	SC920 control box
	SC920CN	SC920 control box
	SC921AN	SC921 control box
	SC921BN	SC921 control box
	SC921CN	SC921 control box
	SC922AN	SC921 control box

# **JEUX-0021**

#### Creasing machine for pockets

For creasing pockets with high pressure and temperature without the pocket works being damaged, with two creasing units that bring high productivity. The inner edge can be folded inwards to avoid overlapping of fabric. Pressure and temperature are adjustable. Thermostats keep pressing temperatures and time constant.



JEUX-0021







# MACHINE OPERATION MANAGEMENT SYSTEM

Future-oriented IoT (Internet of Things) enables real-time visualization of operation status of the production site! JaNets is JUKI-provided IoT service to help customers increase productivity.

JaNets achieves reduction in management man-hours and improvement of productivity at the same time

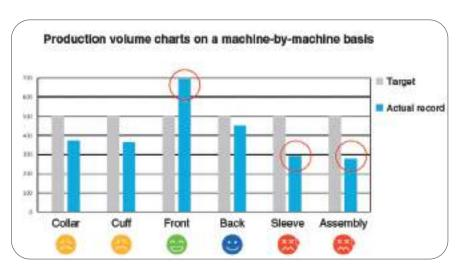
Real-time comparison of production volume in processes facilitates the consideration of measures for improving productivity.

Conventionally, productivity of a factory is measured with the number of finished products or the production volume on a process-by-process is reflected on the operators' wages. It is difficult to use those discretely grasped productivity-related figures for improvement of productivity. Easy comparison of production volumes on a process-by-process basis by means of charts allows at-a-glance identification of bottleneck processes that disrupt the smooth flow of the production line, thereby contributing to quick consideration of improvement measures.

Current-time target production quantity / Daily target production quantity

Current-time actual production quantity / Achievement rate






# Change in the mind-set of operators

JaNets provides the operator with both the daily target production quantity and the real-time number of pieces produced, thereby helping improve the operator's motivation.

### Visualization with the JaNets!

Accurate and real-time information on all of the sewing machines\* in use becomes visible from remote places.

\*Including the sewing machines made by JUKI and other manufacturers.



# Security is provided after the introduction of the JaNets!

#### **Opertation rate**

- By sewing machine (operator)
- By line
- In chronological order

**Progress** 

- By sewing machine (operator)
- By line
- Goal attainment level

#### **Quantity of output**

- By sewing machine (operator)
- Bv line
- In chronological order

#### **Processing time**

 By sewing machine (operator)

# **Troubles**

- By sewing machine (operator)
- Off-standard (allowance) analysis

In the case of a trouble, an alert or email is sent to the oprator

#### JUKI's unique after-sale service to provide continued support for improvement

JUKI support the JaNets system and train your factory personnel in charge.

#### Remote training program

JUKI has the remote training programs on production management, maintenance, diagnosis, etc. for customers' personnel. Please contact JUKI for details.

- · How to reduce the quantity in progress?
- What is the best quantity in progress?
- How to reduce wastes in the factory?

#### Site remediation support by a PE staff

Our PE staff firstly checks the production line in the customer's factory to find where the waste is. Then, the staff supports improvement activities of the customer.

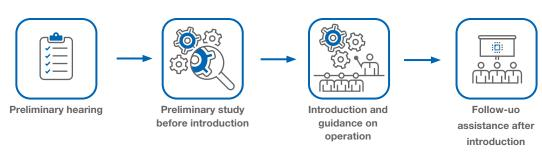
#### Remote follow-up service

JUKI provides follow-up service in the case of a trouble to remotely check the customer's system.

#### Provision of the latest software that responds to the customer's needs

The JaNets is an evolving machine operation management system. Newly developed functions are periodically added to give new added value to the JaNets installed in the customer's factory.

# **JaNets JT Simple introduction process**

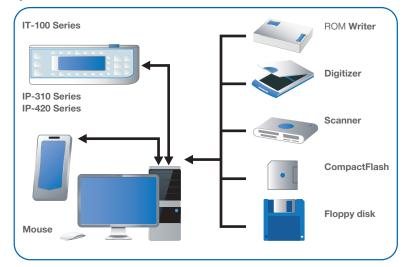


#### PM-1

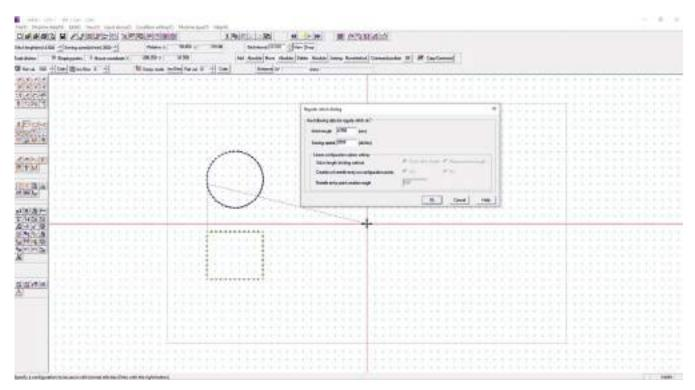
Programming Software for Computer--controlled Sewing Machines

This software is to input and edit sewing data of JUKI's latest sewing machines. Its versatile input functions allow to input sewing data of each electronic sewing machine model easily, accurately, and quickly. It supports high quality production with high added value by utilizing and creating original data for specific designs and applications.

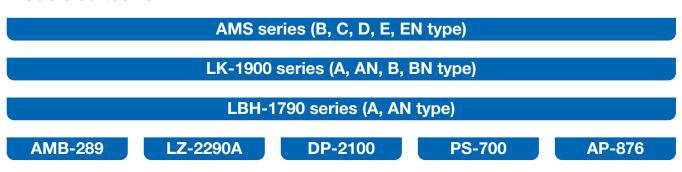
#### System Formation



\*The IP-420 is configured with a USB connector, as standard.



# Models suited for PM-1



CompactFlash<sup>™</sup> or CFA specifi cation compatible media. CompactFlash<sup>™</sup>"is a registered trademark of SanDisk Corporation, U.S.A. Other company names and product names/brand names are trademarks or registered trademarks of the respective companies.